# RESEARCH AND DEVELOPMENT DEPARTMENT J. E. Wilson, Director

NavWeps Report 7109 Technical Report 116

# 11 May 1962

# SYNTHESIS AND PROPERTIES OF SOME CYANURIC CHLORIDE DERIVATIVES

By

M. S. Chang A. J. Matuszko

# U. S. NAVAL PROPELLANT PLANT Indian Head, Maryland

O. A. WESCHE Captain, USNavy Commanding Officer J. E. DODGEN Commander, USNR Technical Director

# FOREWORD

This report combines a summary of significant accomplishments of foundational research task assignments of the Fundamental Processes Division during the period from September 1959 to September 1961.

This report is transmitted for information only. It does not represent the official views or final judgment of the Naval Propellant Plant. It represents information released at the working level that is still subject to modification and withdrawal.

The work was performed under Tasks NPP-00-213/32015/07041, R-360-FR109/RO1101/001, and R-360-FR109/RO1101/001/286/1, and data are recorded on laboratory notebook pages 71176-71250and 61201-61275.

a. J. Matuszko

A. J. Matuszko Head, Polymer Division

Approved by:

Bodo Bartocha Associate Director for Research

Released by:

O. A. WESCHE Captain, USNavy Commanding Officer

iii

•

# CONTENTS .

	Page no.
	iii
* *	vi
•	1
	3
	10
	<b>19</b>
	······

v

s.

ĩ٩

vi

# ABSTRACT

Cyanuric chloride was reacted with several negatively substituted primary alcohols with fluoro, bromo, nitro, or nitroxy groups as electronegative substituents. Completely substituted reaction products were obtained with trifluoroethanol, tribromoethanol, pentaerythritol trinitrate, and pentaerythritol dinitrate. Di- and tri-substituted products were obtained with 2-methyl-2-nitro-1-propanol which has a tertiary nitro group, whereas alcohols with primary and secondary nitro groups did not react. The reaction with the potassium salt of nitroform gave a product which gradually decomposed on standing. The monoperchlorate salt of trihydrazino-s-triazine was obtained, but attempts at the preparation of perchlorate derivatives of amincazido-striazines were unsuccessful. Sensitivity and stability data are reported on some of the products.

# SYNTHESIS AND PROPERTIES OF SOME CYANURIC CHLORIDE DERIVATIVES

A project involving the synthesis of cyanuric chloride derivatives was undertaken with the purpose of preparing heatstable materials which might be useful as propellant ingredients. Because of certain similarities in structure between cyanuric chloride and trimeric phosphonitrilic chloride, an investigation of the reactions with these two compounds was undertaken concurrently. The study with trimeric phosphonitrilic chloride will appear in a later report.

Reactions of cyanuric chloride (2, 4, 6-trichloro-s-triazine) with hydroxyl compounds to give alkoxy-s-triazines and aryloxys-triazines have been studied extensively by F. C. Schaefer's group at American Cyanamid Company. (1, 2) However, reactions with alcohols and alkanes containing nitroxy or nitro groups have not to our knowledge been reported. Therefore, as part of our study we undertook acquiring information on the reactivity of negatively substituted alcohols and alkanes with cyanuric chloride. Azido and hydrazino derivatives of cyanuric chloride proved of sufficient interest in gas-generator applications to warrant their inclusion in this investigation.

# HISTORICAL

Cyanuric chloride has been known since 1827, <sup>(3)</sup> although for some time it was considered to be the trichloride of cyanogen. Liebig(4) determined its composition after preparing the compound by passing chlorine over dry potassium thiocyanate.

Impure cyanogen chloride was converted to cyanuric chloride with sunlight by Serullas. (3) However, the product was believed for many years to be an isomer rather than the trimer of cyanogen chloride. As late as 1867, (5) the trimer to monomer relationship of cyanuric chloride and cyanogen chloride was not clearly understood. Infrared and ultraviolet spectra(6) now support the triazine

structure and indicate that the chlorines are located on the carbon atoms.

Cyanuric chloride is readily hydrolyzed by water vapor to cyanuric acid and hydrochloric acid. Treating cyanuric chloride with hot alcohols produces cyanuric acid(7) and the corresponding alkyl halide with almost no esterification. Mono-, di-, and tri-alkyl esters of cyanuric acid have been made by reacting cyanuric chloride with alkaline earth alkoxides((8, 9)) or with alcohols in the presence of basic acceptors. (9) To carry out a stepwise substitution, the preferred base is either sodium carbonate or sodium hydroxide. (10)

Primary and secondary amines, hydrazines, and related compounds react with cyanuric chloride in three steps. The oversimplified rule of thumb, expressed frequently in the literature, (10-19) that the first chlorine atom is replaced at 0° C, the second at 30°-50° C, and the third at 90°-100° C cannot be used generally. This rule applies only to water solutions and not to other solvents. Some amines react to replace all three chlorine atoms at 0° C; others do not react at all, or react with the replacement of only one of the chlorines even at 100° C.

Certain mercaptans or their alkali metal salts react with cyanuric chloride(20) indicating that the chlorine atoms are sufficiently active.

Cyanuric triazide is produced(21) by the reaction of sodium azide and cyanuric chloride in aqueous acetone solution.

Cyanuric chloride has been reported (22) to react vigorously with silver nitrate in acetonitrile solution to form a trinitro-striazine which has not been well characterized.

Alkyl Grignard reagents react with one of the chlorine atoms of cyanuric chloride(23, 24), whereas, with some aryl Grignard reagents, two chlorine atoms(24, 25) undergo replacement. The products are 2-alkyl-4, 6-dichlorc-s-triazines and 2, 4-diaryl-6-chloro-s-triazines, respectively.

Cyanuric chloride reacts (26) with iodo- or bromobenzene (8, 27) or with bromophenetole and sodium to give mixtures of di- and tri-aryl-s-triazines. A mixture of cyanuric iodide and 2-chloro-4,6-diiodo-s-triazine is produced when a cold 56% hydroiodic acid solution is mixed with cyanuric chloride. (7) This again is

essentially a simple exchange reaction wherein iodine replaces chlorine on the triazine ring.

Tris-(hydroxyaryl)-s-triazines(10) are formed by the reactions of phenols with cyanuric chloride in the presence of aluminum chloride catalyst. Cyanuric chloride reacts with sodium salts of organic carboxylic acids, (28) as well as with the free acids, to form sodium cyanurate and the corresponding acyl halides.

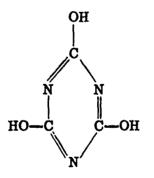
The active hydrogen of diethyl malonate reacts with one chlorine atom in cyanuric chloride<sup>(29)</sup> to form the (4,6-dichloros-triazinyl)-diethyl malchate. The primary reaction is basecatalyzed. In order to have a reaction with all three of the chlorines of cyanuric chloride at least three equivalents of sodium malonic ester and vigorous conditions are required. <sup>(29)</sup>

When cyanuric chloride is heated with benzamide, the cyanuric chloride is hydrolyzed to cyanuric acid as benzamide is dehydrated to benzonitrile. (28)

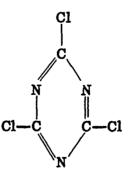
Cyanuric chloride is resistant to the action of most reducing agents. With lithium aluminum hydride in ether, Grundmann and Beyer<sup>(30)</sup> found only the inorganic products lithium chloride (LiCl), aluminum chloride (AlCl<sub>3</sub>), and lithium aluminum cyanide (LiAl(CN)<sub>4</sub>) in the reaction mixture; hydrogen was evolved during the reaction.

#### DISCUSSION

Cyanuric chloride, the starting material in the synthesis of s-triazine derivatives, is the acid chloride of cyanuric acid.



Cyanuric Acid



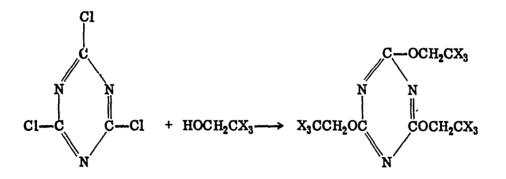
Cyanuric Chloride.

According to Pauling<sup>(31)</sup> the s-triazine ring is stabilized by a resonance energy of 82.5 kcal/mole compared to 39 kcal/mole for benzene. The high resonance energy is probably due to the six nonbonding electrons on the three ring n trogens which contribute to the resonating system. Because of the high stability of the ring, much of the chemistry of s-triazines is simply the chemistry of the substituent groups. The ring is not often involved in the reactions except for its effect on the charge distribution.

This study was initiated with the purpose of synthesizing and determining the properties of nitro and nitroxy derivatives having the s-triazine nucleus. It was hoped that the reactivity of the chlorines in cyanuric chloride together with the high ring stability would result in the preparation of highly stable products. Halogen derivatives were included in the study because of the electron withdrawing properties (electronegativities) of the halogens which are similar to those of the nitro and nitroxy groups. Hydrazino and azido compounds were synthesized as potential gas generator ingredients.

## Reactions of Cyanuric Chloride with Polyhalogen Alcohols:

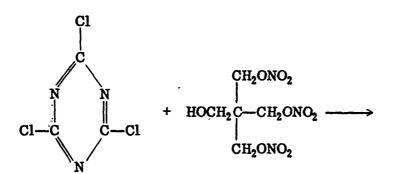
Trifluoroethanol and tribromoethanol were reacted with cyanuric chloride. These alcohols were used to determine whether electron withdrawing halogen substituents affected the reactivity of the alcohol with cyanuric chloride or the stability of the final product. Both reactions proceeded smoothly to form the corresponding esters in good yields indicating that the electronegative groups did not hinder ester formation. The products appeared to be thermally stable up to and above 190° C.

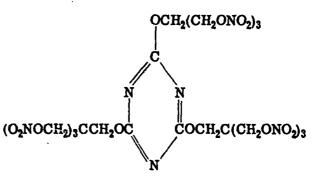


where X = F or Br.

## Reactions of Cyanuric Chloride with Nitroxyalcohols:

Reactions were carried out to determine whether nitroxy groups affected esterification or the subsequent stability of the products. Pentaerythritol trinitrate (PETriN)<sup>1</sup> and pentaerythritol dinitrate<sup>2</sup> were the nitroxyalcohols used in these reactions. The cyanuric tri-ester was successfully obtained by the reaction of pentaerythritol trinitrate and cyanuric chloride in aqueous acetone solution with potassium hydroxide as the acid acceptor. This, to our knowledge, is the first nitrate ester reported in the s-triazine series.

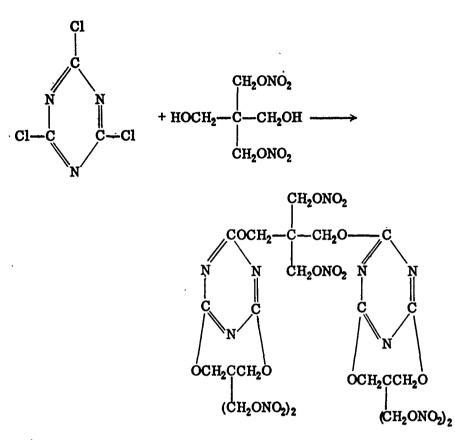




Pentaerythritol dinitrate was reacted as above to form the corresponding tri-ester. The second hydroxyl group of pentaerythritol dinitrate underwent esterification as did the first hydroxyl group. Elemental analyses and molecular weight data indicate a reaction between two molecules of cyanuric chloride and three

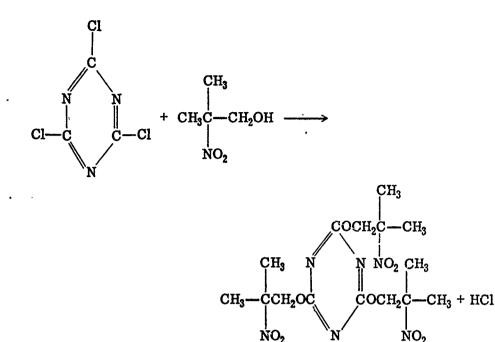
<sup>1</sup>2,2-Bis(nitroxymethyl)-3-nitroxy-1-propanol. <sup>2</sup>2,2-Bis(nitroxymethyl)-1,3-propanediol.

molecules of pentaerythritol dinitrate. A possible structure for the product is shown below.



<u>Reactions of Cyanuric Chloride with Mononitroalcohols and with</u> <u>Trinitroethanol:</u>

<u>Reactions with Mononitroalcohols</u>: Reactions of cyanuric chloride with nitroethanol, 2-nitro-1-butanol, and 2-methyl-2nitro-1-propanol were tried. Corresponding esters were not obtained by attempted reactions of nitroethanol (and 2-nitro-1butanol) with cyanuric chloride, (1) in aqueous solution with an acid acceptor, (2) by suspension of potassium hydroxide in the nitroethanol with slow addition of cyanuric chloride, or (3) by fusion of nitroethanol and cyanuric chloride. However, 2-methyl-2-nitro-1-propanol did react in aqueous alkali solution to give the di- and the tri-es'ers in low yields.



The above may be at least partially explained on the basis of a tautomeric shift to the aci-form of primary and secondary nitro compounds. Nitroethanol with a primary nitro group and 2-nitro-1-butanol with a secondary nitro group can exist in both tautomeric forms. In basic solution the equilibrium shifts in the direction of the aci-form.

 $\begin{array}{cccc} \text{RCH}_2\text{NO}_2 & & & \text{RCH}_{-}\text{NO}_2\text{H} & \underbrace{\text{KOH}}_{\text{CH}} \text{RCH}_{-}\text{NO}_2\text{K} \\ \text{nitro form} & & & \text{aci-form} \end{array}$ 

Under the reaction conditions used, the cyanuric chloride probably reacted with the aci-forms in these two instances to form the corresponding nitronic esters which then decomposed on attempted isolation. A tertiary nitro compound, such as 2-methyl-2-nitro-1-propanol, has no hydrogen alpha to the nitro group and, therefore, can have no aci-form. The reaction with cyanuric chloride would result in esterification through the alcohol group of the nitroalcohol.

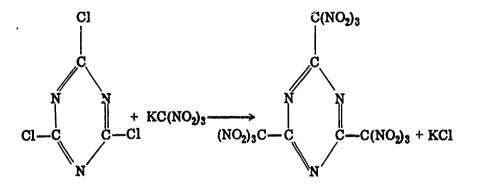
<u>Reaction with Trinitroethanol</u>: Methods of carrying out the reaction of cyanuric chloride with trinitroethanol were limited because

of the decomposition of trinitroethanol in basic solution as well as at high temperatures. Hence, it was not possible to fuse the two components at elevated temperatures. Attempted fusion at a relatively low temperature yielded an oil which was probably a mixture of di- and tri-substituted derivatives. When ferric chloride (or aluminum chloride) was used as a catalyst in carbon tetrachloride solution, the main product was trinitroethylorthocarbonate (TNEOC).

#### **Reactions with Nitroalkanes:**

<u>Reactions with Nitromethane</u>: The reactions were tried (1) in aqueous alkali solution, (2) in suspension of potassium hydroxide in nitromethane with addition of cyanuric chloride, and (3) in a refluxing mixture of cyanuric chloride and nitromethane. However, no expected product was obtained. Nitromethane, compared to other nitroparaffins, is uniquely sensitive to the action of alkali. <sup>(31)</sup> Also, as in the case of the nitroalcohols, the formation of an unstable nitronic ester may have taken place when the reaction was carried out in alkaline solution. When cyanuric chloride was refluxed in nitromethane, the starting material was recovered almost quantitatively.

<u>Reactions with Potassium Nitroform</u>: An attempt was made to react potassium nitroform with cyanuric chloride according to the following reaction:



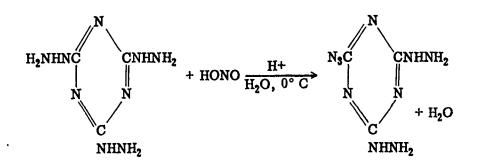
Based on the quantitative yield of KCl obtained, the reaction appeared to have proceeded smoothly. However, an accurate microanalysis was not obtained, probably due to instability of the product formed. Once again, the instability may be due to the formation of the nitronic ester which gradually decomposed following isolation.

#### NAVWEI'S REPORT 7109

On the other hand, if the reaction proceeded as given above, the instability of the product could be due to the electropositive nature of the ring carbon as well as the carbon with the three electron withdrawing nitro groups resulting in weak C-C linkages. Attempts at removing residual quantities of solvent from the n-hexane soluble portion of the reaction mixture proved difficult. Gradual decomposition was apparent from changing microanalysis on standing.

# Reactions with Trihydrazino-s-triazine:

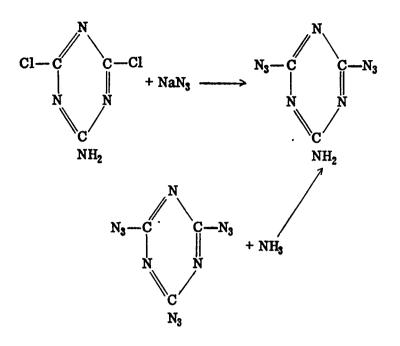
The trihydrazino-s-triazine was made with the hope that the triperchlorate could be prepared. However, the experimental results indicate that only the monoperchlorate was obtained. Trihydrazino-s-triazine did react with 3 moles of acetone to give the corresponding hydrazone derivative. Apparently, the trihydra-zino-s-triazine was not basic enough to form the stable triper-chlorate. Upon diazotization of trihydrazino-s-triazine, 2-azido-4,6-dihydrazino-s-triazine was isolated. (21)



This compound decomposed upon addition of perchloric acid and therefore no perchlorate was obtained.

# Reaction of Cyanuric Chloride with Ammonia Followed by Sodium Azide:

Cyanuric chloride was reacted with ammonia to give 2-amino-4,6-dichloro- and 2-chloro-4,6-diamino-s-triazine by varying the conditions according to Thurston, Dudley, Kaiser, Hechenbleikner, Schaefer, and Holm-Hansen. <sup>(33)</sup> Treating sodium azide with 2amino-4,6-dichloro-s-triazine produced 2-amino-4,6-diazido-striazine which was identical with an authentic sample synthesized by another route (passing ammonia gas into an ether solution of cyanuric triazide).



This former route for making 2-amino-4, 6-diazido-s-triazine was less hazardous than the latter. Attempts at making the perchlorate of the 2-amino-4, 6-diazido-s-triazine were unsuccessful and only starting material was recovered in all cases. Treatment of 2-chloro-4, 6-diamino-s-triazine with sodium azide gave none of the corresponding azide. The limited solubility of the 2-chloro-4, 6-diaminos-triazine in common organic solvents might explain this.

# EXPERIMENTAL DETAILS<sup>1</sup>

#### 2, 4, 6-Tris(trifluoroethoxy)-s-triazine:

A suspension of 0.85 g (0.015 mole) of potassium hydroxide in 10 ml of trifluoroethanol was stirred at room temperature while 0.9 g (0.005 mole) of cyanuric chloride was added gradually; the reaction temperature was held at  $30^{\circ}-35^{\circ}$  C. After all the cyanuric chloride was added, the mixture was refluxed for 5 hours. A solid (potassium chloride) was separated by filtration. The filtrate was washed with water, and the excess trifluoroethanol removed by distillation. The residue was washed with water and then dried. Recrystallizations from petroleum ether gave colorless crystals; mp 45°-46° C; yield 1.2 g (64%).

<sup>1</sup>All melting points are uncorrected.

# Anal for C<sub>9</sub>H<sub>6</sub>F<sub>9</sub>N<sub>3</sub>O<sub>3</sub>:

	C	<u>H</u>	F	<u>N</u>
Calcd	28.80	1.60	45.60	11.20
Found	28.96	1.54	45.67	11.60

Ignition temperature: 325°+ (slight fuming 192°-290° C).

# 2, 4, 6-Tris(tribromoethoxy)-s-triazine:

A solution of 0.9 g (0,005 mole) of cyanuric chloride in 15 ml of acetone was mixed with 4.4 g (0.015 mole) of tribromoethanol in 15 ml of acetone. A solution of 0.85 g (0.015 mole) of potassium hydroxide in 10 ml water was then added slowly in order to keep the reaction temperature around 45° C. After all the solution was added, the mixture was stirred for 20 min. The solid was separated by filtration and washed with water, alcohol, and then acetone. Repeated recrystallizations from methylene chloride and n-hexane vielded the pure product weighing 4.0 g (86%); mp 280°-281° C (d).

Anal for C<sub>9</sub>H<sub>6</sub>Br<sub>9</sub>N<sub>3</sub>O<sub>3</sub>:

	C	H	<u>N</u>	Br
Calcd	11.70	0.65	4.56	77.89
Found	11.57	0.57	4.64	78.38

# Tripetryl cyanurate (or 2,4,6-tris 2,2,2-tris (nitroxymethyl) ethoxy -s-triazine):

A solution of 3.0 g (0.011 mole) of PETriN in 5 ml of acetone and 10 ml of 5% potassium hydroxide solution was stirred at room temperature. The mixture was added to a solution of 0.7 g (0.00379 mole) of cyanuric chloride in 10 ml of acetone. There was an immediate rise in temperature up to 45° C. Stirring was continued for 20 min. The mixture was then placed under an air stream to evaporate the acetone. Upon removal of the acetone the aqueous solution was decanted. The residue was washed with portions of water, alcohol, and benzene, and then recrystallized from acetone and alcohol to form small needles; mp  $131^{\circ}-132^{\circ}$  C; yield 3.0 g (0.00337 mole, 88%).

Anal for  $C_{18}H_{24}N_{12}O_{30}$ :

	C	H	<u>N</u>
Calcd	24.32	2.71	18.91
Found	24.30	2.89	18.79

Ignition temperature: 175° C

Vacuum stability: 0.34 cc gas at 100° C for 40 hours Heat of combustion at constant volume at 25° C: 2437 cal/g

## Reaction of cyanuric chloride with pentaerythritol dinitrate:

A solution of 0.9 g (0.005 mole) of cyanuric chloride in 20 ml of acetone and 3.4 g (0.015 mole) of pentaerythritol dinitrate was stirred at room temperature. A solution of 0.9 g of potassium hydroxide in 10 ml of water was added dropwise to the mixture while keeping the temperature at approximately  $45^{\circ}$  C. When all the aqueous solution had been added the mixture was continuously stirred at  $45^{\circ}$  C for 30 minutes and then at room temperature for 15 minutes. After evaporating the solvent, the oily residue was washed with water several times and then evaporated to dryness. The oily material was crystallized from n-butanol; yield 1.1 g (0.0011 mole, 22%); mp 94°-95° C. The crystallized material was assumed to have 1 mole of residual butanol.

Anal for  $C_{21}H_{24}N_{12}O_{24} \cdot C_{4}H_{10}O_{24}$ 

	<u> </u>	H	<u>N</u>
Calcd	33,25	3,77	17.51
Found	32, 88	3.98	17.52

Recrystallization from dioxane and methanol yielded a white solid in which a mole of methanol was retained; mp  $185^{\circ}-186^{\circ}$  C (d).

# Anal for $C_{21}H_{24}N_{12}O_{24} \cdot CH_4O$ :

	<u> </u>	H	<u>N</u>
Calcd	30.69	3.25	19.53
Found	31, 05	3.62	19.14

The pentaerythritol dinitrate was made by conversion of pentaerythritol dibromide to the dinitrate according to Cragle and Pistera. (34)

Reactions of cyanuric chloride with 2-methyl-2-nitro-1-propanol:

A solution of 1.8 g (0.01 mole) of cyanuric chloride and 3.7 g (0.03 mole) of 2-methyl-2-nitro-1-propanol in 30 ml of acetone was

slowly added to a solution of 1.7 g of KOH in 15 ml of water keeping the temperature at approximately 45° C. After the addition was completed, the mixture was stirred continuously for 30 minutes. Evaporation of the acetone yielded a solid which was recrystallized from methanol-water mixture; mp 103°-104° C. Analysis indicated that 2 moles of the alcohol reacted with 1 mole of cyanuric chloride to form the disubstitution product, 2-chloro-4,6-di(2-methyl-2-nitropropoxy)-s-triazine, yield 0.6 g (0.0017 mole, 17%).

Anal for C<sub>11</sub>H<sub>16</sub>N<sub>5</sub>O<sub>6</sub>Cl:

	<u> </u>	H	<u>N</u>	<u>C1</u>
Calcd	37.76	4.57	20.28	10.15
Found	38.16	5.27	20.33	10.52

A solution of 1.8 g (0.01 mole) of cyanuric chloride and 3.7 g (0.03 mole) of 2-methyl-2-nitro-1-propanol in 30 ml of acetone was added to a solution of 1.7 g of KOH in 15 ml of water. The temperature rose immediately to 55° C, and then the mixture was allowed to reflux for 1-1/2 hours. Evaporation of the acetone gave a white solid which was recrystallized from nitromethanemethanol mixture; mp 248°-249° C. Analysis indicated the formation of the triester, 2,4,6-tris (2-methyl-2-nitropropoxy)-s-triazine, yield 0.7 g (0.0015 mole, 16%).

# Anal for $C_{15}H_{24}N_6O_9$ :

	<u> </u>	<u>H</u>	<u>N</u>
Calcd	41.64	5.55	19.44
Found	41.98	5.65	19.85

# Attempted reactions of cyanuric chloride with nitroethanol and 2-nitro-1-butanol:

The attempted reactions of cyanuric chloride with nitroethanol and 2-nitro-1-butanol were carried out as above. Cyanuric acid was the only product isolated.

#### Attempted reactions of cyanuric chloride and trinitroethanol:

(a) A mixture of 0.7 g of cyanuric chloride and 2.2 g of trinitroethanol was placed in a flask and allowed to stand at room temperature for 3 days. When the trinitroethanol was extracted with water cyanuric chloride was recovered almost quantitatively.

(b) To a solution of 0.5 g of cyanuric chloride in 10 ml of acetone was added 2.0 g of trinitroethanol and 10 ml of 10% K<sub>2</sub>CO<sub>3</sub>. After stirring at 30°-35° C for 20 minutes the mixture was evaporated to dryness and the residue extracted with ethyl acetate. The ethyl acetate insoluble material was a mixture of potassium nitroform and potassium chloride. When the ethyl acetate solution was added to p-ether, a yellow solid was obtained which decomposed upon standing. An accurate analysis on this material was not obtained.

(c) When a mixture of 1.0 g of trinitroethanol and 0.3 g of cyanuric chloride was heated slowly in an oil bath at  $130^{\circ}-135^{\circ}$  C, the evolution of brown fumes was observed. After heating for 1 hour, cyanuric acid was the only product isolated.

(d) A mixture of 4.5 g of trinitroethanol and 0.9 g of cyanuric chloride and 0.45 g of anhydrous ferric chloride was heated to  $75^{\circ}-80^{\circ}$  C for 13 hours followed by  $85^{\circ}-90^{\circ}$  C for 1 hour,  $95^{\circ}-100^{\circ}$  C for 2 hours, and finally  $95^{\circ}-100^{\circ}$  C for an additional 8 hours. The mixture was cooled and washed with dilute HCl and then with H<sub>2</sub>O. Only a yellow oil was obtained. Attempts at crystallization were not successful. The crude oil was washed with H<sub>2</sub>O until the yellow color disappeared. It was then dried in a vacuum desiccator. Assuming a mononitroform adduct to cyanuric acid, the following analysis was obtained:

Anal for C<sub>4</sub>H<sub>4</sub>H<sub>6</sub>O<sub>9</sub>:

	<u> </u>	<u>H</u>	<u>N</u>
Calcd	18,46	1.54	24.61
Found	18.47	1.72	24.56

(e) To a suspension of 0.9 g of cyanuric chloride and 2.8 g of trinitroethanol in 30 ml of CCl<sub>4</sub> was added 0.3 g of anhydrous FeCl<sub>3</sub>. The mixture was heated in an oil bath at 75°-80° C for 20 hours. Upon cooling, a solid separated. The solid was washed with dilute HCl and H<sub>2</sub>O and then recrystallized from aqueous alcohol. The major product was identified as TNEOC by a mixed melting point with an authentic sample.

#### 2, 4, 6-Tris-(trinitromethyl)-s-triazine:

A solution of 1.84 g (0.01 mole) of cyanuric chloride and 5.7 g (0.03 mole) of freshly made potassium nitroform, prepared according to MacBeth and Orr  $^{(35)}$  in 50 ml of acetonitrile, was heated gently for about 30 minutes and then allowed to cool to room temperature.

1À

The suspended insoluble material (KCl) was separated by filtration, 1.69 g (0.0262 mole, 87%). The filtrate was evaporated under vacuum. The residue was extracted with n-hexane and dried with anhydrous sodium sulfate. The n-hexane solution was allowed to stand in a dry ice acetone bath overnight. A solid separated; mp 75°-89° C. After recrystallization from n-hexane the product was immediately sent for microanalysis without trying to remove residual n-hexane.

Anal for C<sub>6</sub>N<sub>12</sub>O<sub>18</sub>:

	<u> </u>	N
Calcd	13,64	31.81

Anal for  $C_6N_{12}O_{18} \cdot 1/2 C_6H_{14}$ :

	<u> </u>	H	<u>     N                               </u>
Calcd	18.91	1.22	29.42
Found	19.43	1.23	28.10

Analysis after drying in a vacuum desiccator for 2 hours gave the following results: C, 19.78; H, 1.39.

Analysis after storing in an ice box for 1 week gave the following results: C, 20.57; H, 1.49; N, 30.53.

#### 2, 4, 6-Trihydrazino-s-triazine perchlorate:

To a solution of 1.7 g (0.01 mole of trihydrazino-s-triazine in 15 ml of acetic acid was slowly added 1N perchloric acid. After standing at room temperature for a few minutes, the mixture upon addition of ether gave a white solid which was recrystallized from alcohol and dried in a desiccator: mp  $170^{\circ}-175^{\circ}C$  (d). The analytical results suggest that only the monoperchlorate was formed.

#### Anal for $C_3H_{10}N_9O_4C1$ :

	_ <u>C</u> _	H	<u> </u>	C1
Calcd	13.26	3.68	46.40	12.70
Found	13.23	4.20	45.99	13.13

15

Attempted preparation of the triperchlorate by using 70% perchloric acid or by prolonged standing of the mixture was unsuccessful.

#### Reaction of 2, 4, 6-trihydrazino-s-triazine with acetone:

A solution of 1.7 g (0.01 mole) of trihydrazino-s-triazine and 17.4 g (0.3 mole) acetone in 7 ml of acetic acid was heated gently for 15 minutes. Upon cooling to room temperature a solid separated which was filtered and recrystallized from methanol; mp  $163^{\circ}-164^{\circ}$  C.

Anal for  $C_{12}H_{21}N_3 \cdot 2H_2O$ :

	_ <u>C</u>	H	<u>N</u>
Calcd	44.03	7.67	38.53
Found	44.35	<b>6.7</b> 5	38.82

#### Diazotization of 2, 4, 6-trihydrazino-s-triazine:

The diazotization of 2, 4, 6-trihydrazino-s-triazine was carried out according to Ott and Ohse. (21)

# 2-Amino-4,6-dichloro-s-triazine and 2-chloro-4,6-diamino-striazine:

These compounds were made according to Thurston, Dudley, Kaiser, Hechenbleikner, Schaefer, and Holm-Hansen. (33)

#### 2-Amino-4, 6-diazido-s-triazine:

A solution of 0.7 g (0.002 mole) of 2-amino-4, 6-dichloro-striazine in 10 ml of acetone was added to a solution of 0.2 g (0.003 mole) of sodium azide in 5 ml of water. The mixture was stirred for 30 minutes at room temperature. Evaporation of the acetone yielded a white solid which gave the same physical properties as the product prepared from the treatment of cyanuric triazide with ammonia.

#### Attempted synthesis of 2-amino-4, 6-diazido-s-triazine perchlorate:

A suspension of 0.36 g (0.002 mole) of 2-amino-4,6-diazido-striazine in alcohol was added to 1N perchloric acid at 0° C. No reaction was observed. The mixture was allowed to stand at room temperature for several hours, but still no reaction was observed. Upon evaporation of the solvent the starting material was recovered. When acetic acid was used instead of alcohol as a solvent, no perchlorate was obtained.

#### Attempted synthesis of 2-azido-4, 6-diamino-s-triazine: ;

A suspension of 2.9 g (0.02 mole) of 2-chloro-4, 6-diamino-striazine and 1.95 g (0.03 mole) of sodium azide in 100 ml of dioxane

17

was heated to reflux for 3 hours. No 2-azido-4,6-diamino-s-triazine was obtained. The solvent was changed from dioxane to o-xylene, but still no azide was formed.

Cyanuric triazide:

Cyanuric triazide was made according to Ott and Ohse. <sup>(21)</sup> Ignition temperature: 182° C. Vacuum stability at 80° C for 24 hours: 0.57 cc gas

40 hours: 0.58 cc gas.

#### REFERENCES

(1) James R. Dudley, et al, J. Am. Chem. Soc., 73: 2986-90 (1951).

(2) Frederic C. Schaefer, et al, J. Am. Chem. Soc., 73: 2990-2 (1951).

(3) Serullas, Ann. chim. et phys., (2), 43: 76 (1828).

(4) J. Liebig, Pogg. Ann., 15: 359, 622 (1829).

(5) A. Gautier, Ann., 141: 122 (1867).

(6) Irving M. Klotz and Themis Askounis, J. Am. Chem. Soc., 69: 801-3 (1947).

(7) P. Klason, J. prakt. Chem., (2), 34: 152 (1886).

(8) O. Diels and M. Liebermann, Ber., 36: 3191 (1903).

(9) A. Hofmann, Ber., 19: 2061 (1886).

(10) H. E. Fierz-David and M. Matter, J. Soc. Dyers Colourists, 53: 424-36 (1937).

(11) H. Fries, Ber., 19: 2056 (1886).

(12) C. K. Banks, et al, J. Am. Chem. Soc., 66: 1771-5 (1944).

(13) W. W. Cuthbertson and S. S. Moffatt, J. Chem. Soc., 561-4 (1948).

(14) E. A. H. Friedheim, J. Am. Chem. Soc., 66: 1775-8 (1944).

(15) Ernest A. H. Friedheim, U. S. Patent 2, 295, 574 (1942), through Chem. Abstract 37: 1228 (1943); U. S. Patent 2, 390, 092 (1945), through Chem. Abstract 41: 160-2 (1947); U. S. Patent 2, 390, 090 (1945), through Chem. Abstract 41: 160-2 (1947).

(16) Ernest A. H. Friedheim, U. S. Patent 2, 390, 529 (1945), through Chem. Abstract 40: 5070 (1946).

(17) Ernest A. H. Friedheim, U. S. Patent 2, 422, 724 (1947), through Chem. Abstract 41: 6900 (1947).

(18) H. Fries, Ber., 19: 242 (1886).

(19) H. Fritzsche, et al. U. S. Patent 1, 625, 530 (1927), through Chem. Abstract 21: 2193 (1927).

(20) A. Hofmann, Ber., 18: 2196 (1885).

(21) E. Ott and E. Ohse, Ber., 54B: 179-86 (1921).

(22) H. Finger, J. Pr. Chem. 75: 103-4 (1907).

(23) Winfrid Hentrich and Max Hardtmann, U. S. Patent 1, 911, 689 (1933), through Chem. Abstract 27: 3952 (1933).

(24) R. Hirt, et al, Helv. Chem. Acta., 33: 1365-9 (1950).

(25) A. Ostrogovich, Chem. Ztg., 36: 738-9 (1912).

(26) F. Kraftt, Ber., 22: 1759 (1889).

(27) P. Klason, J. prakt. Chem., 35: 82 (1887).

(28) A. Senier, Ber., 19: 311 (1886).

(29) W. Kolb, J. prakt. Chem., (2) 49: 90 (1894).

(30) Christoph Grundmann and Elfriede Bieyer, J. Am. Chem. Soc., 76: 1948-9 (1954).

(31) Linus Pauling and J. H. Sturdivant, Proc. Natl. Acad. Sci., 23: 615-20 (1937).

(32) H. B. Hass and Elizabeth F. Riley, Chem. Review, 32-34: 373-430 (1943).

(33) Jack T. Thurston, et al, J. Am. Chem. Soc., 73: 2981-3 (1951).

(34) Picatinny Arsenal. "Preparation and Analysis of the Di-, Tri-, and Tetranitrates of Pentaerythritol", by Delbert J. Cragle and Frank Pristera, Progress Report for Feltman Research and Engineering Laboratories, (1960).

(35) Alexander K. Macbeth and W. B. Orr, J. Chem. Soc., 534-43 (1932).

# DISTRIBUTION LIST

Addressee	Copy no.
Naval Propellant Plant (Archives copy)	1
U. S. Department of the Interior Bureau of Mines 4800 Forbes Street Pittsburgh 13, Pennsylvania Attn: M. P. Benoy, Reports Librarian Explosives Research Lab.	2
National Aeronautics and Space Administration Washington 25, D. C. Attn: Office of Technical Information and Educational Programs Code: ETL	3-9
Headquarters 6593rd Test Group (Dev) Air Force Systems Command United States Air Force Edwards Air Force Base, California Attn: DGS	10
Air Proving Ground Center Eglin Air Force Base Florida Attn: PGAPI Headquarters, Space Systems Division Air Force Systems Command	11
P. O. Box 262, Air Force Unit Post Office Los Angeles 45, California Attn: TDC Commander	12
Armed Services Tech. Info. Agency Arlington Hall Station Arlington 12, Virginia Attn: TIPCR	13-22

2

and the state of a

Commander Air Force Flight Test Center Edwards Air Force Base, California Attn: FTRP Commander Aeronautical Systems Division Wright-Patterison Air Force Base, Ohio Attn: ASRCNP 24 Commander Air Force Missile Development Center Holloman Air Force Base New Mexico Attn: MDGRTL, Technical Library 25 **Commanding** General Aberdeen Proving Ground Maryland Attn: Ballistic Research Laboratories ORDBG-BLI 26-27 **Commanding General** USA Ordnance Arsenal, Frankford Philadelphia 37, Pennsylvania Attn: Propellant and Explosives Section, 1331 28 **Commanding Officer** Ordnance Office Duke Station Durham, North Carolina 29 Commanding Officer **Picatinny Arsenal** Dover, New Jersey Attn: Library 30-31 Commander Army Rocket and Guided Missile Agency Redstone Arsenal, Alabama Attn: Technical Library ORDXR-OTL 32-35

Commanding General White Sands Missile Range New Mexico 36-38 Attn: ORDBS-OM-TL **Commanding Officer** Radford Ordnance Plant 39 Radford, Virginia Commanding General Ordnance Ammunition Command Joliet, Illinois 40 Attn: ORDLY-AREL, Emgr. Library Commanding Officer Diamond Ordnance Fuze Laboratories Washington 25, D. C. 41 Attn: ORDTL (012) Commander Army Ballistic Missile Agency Redstone Arsenal, Alabama 42 Attn: ORDAB-HSI Bureau of Naval Weapons Department of the Navy Washington 25, D. C. Attn: NPP Representative 43 Room 3115 Bureau of Naval Weapons Department of the Navy Washington 25, D. C. 44-45 Attn: DLI-3 Bureau of Naval Weapons Department of the Navy Washington 25, D. C. 46 Attn: RMMP-2 Bureau of Naval Weapons Department of the Navy Washington 25, D. C. 47 Attn: RMMP-331

Commander U. S. Naval Weapons Laboratory Dahlgren, Virginia Attn: Technical Library 48 Commander U. S. Naval Ordnance Laboratory White Oak Silver Spring, Maryland Attn: Library 49-50 Commander U. S. Naval Ordnance Test Station China Lake, California Attn: Technical Library Branch 51-53 Director U. S. Naval Research Laboratory Washington 20, D. C. Attn: Chemistry Division, Code 6130 R. R. Miller 54 Department of the Navy Office of Naval Research Washington 25, D. C. Attn: Code 429 55 Bureau of Naval Weapons Department of the Navy Washington 25, D. C. Attn: CS 56 **Commanding Officer** Office of Naval Research 1030 E. Green Street Pasadena 1, California 57 Director Special Projects Office Department of the Navy Washington 25, D. C. 58

· · · ·	
U. S. Naval Ordnance Laboratory Corona, California	~ <b>*</b> 20
Attn: Code 44	
Bureau of Naval Weapons Department of the Navy	
Washington 25, D. C	-60,
Superintendent U. S. Naval Weapons Plant (Code 752)	
Washington 25, D. C.	61-63
Aerojet-General Corporation P. O. Box 296	
Azusa, California	
Attn: Librarian	64-65
Hercules Powder Company	
Allegany Ballistics Laboratory	
P. O. Box 210	
Cumberland, Maryland	00:08
Attn: Library	66-67
Armour Research Foundation	
of Illinois Institute of Technology	
Technology Center	
Chicago 16, Illinois	
Attn: Fluid Dynamics and Propulsion	
Research, Department D	68
Atlantic Research Corporation	
Shirley Highway and Edsall Road	
Alexandria, Virginia	69-70
Explosives Department	
Hercules Powder Company	
Delaware Trust Building	
Wilmington 99, Delaware	
Attn: A. M. Ball	71

. ·

....

A State States

5

\$.

~ , ` ,

Jet Propulsion Laboratory 4800 Oak Grove Drive Pasadena 3, California Attn: I. E. Newlan Chief, Reports Group 72 Arthur D. Little, Inc. 35 Acorn Park Cambridge 40, Massachusetts Attn: W. H. Varley 73 The Martin Company Baltimore 3, Maryland 74 Attn: T. W. Woodard Midwest Research Institute 425 Volker Boulevard Eansas City 10, Missouri 75 Attn: Librarian **Forrestal Research Center Princeton University** Princeton, New Jersey Attn: Librarian 76 Purdue University Department of Chemistry Lafayette, Indiana 77 Attn: Dr. Henry Feur Rohm and Haas Company Redstone Arsenal Research Division Huntsville, Alabama Attn: Librarian 78 Solid Propellant Information Agency Applied Physics Laboratory The Johns Hopkins University Silver Spring, Maryland 79-81 Thiokol Chemical Corporation **Redstone** Division Huntsville, Alabama Attn: Technical Director 82-83

- in the star of

Thiokol Chemical Corporation	
Elkton Division	
Elkton, Maryland	84
Attn: Librarian	••
Olin Mathieson Chemical Corporation	
Marion, Illinois	
Attn: Research Library	-85
Box 508	
Reaction Motors Division	
Thiokol Chemical Corporation	
Denville, New Jersey	-86
Attn: Librarian	
Rocketdyne, A Division of	
North American Aviation, Inc.	
Solid Propulsion Operations	
P. O. Box 548, McGregor, Texas	87
Attn: Library	••
B. F. Goodrich Aviation Products	
P. O. Box 395	
Rialto, California	
Attn: Mr. A. B. Japs, Manager	88
Rocket Motor Development	••
American Machine and Foundry Co.	
Mechanics Research Department	
7501 North Natchez Avenue	
Niles 48, Illinois	89
Attn: Phil Rosenberg	
Southwest Research Institute	
Department of Chemistry and	
Chemical Engineering	
8500 Culebra Road	
San Antonio 6, Texas	90
Attn: Dr. Robert C. Dehart	
Rocketdyne	
6633 Canoga Avenue	
Canoga Park, California	91-93
Attn: Library, Dept. 596-306	

ې هم

Lockheed Propulsion Company	
P. O. Box 111	
Redlands, California	
Attn: Miss Belle Berlad, Librarian	94-96
Wyandotte Chemicals Corporation	
Wyandotte, Michigan	
Attn: R. A. Graham	
Department of Contract Research	
Research and Development Division	97
Aerojet-General Corporation	
Box 1947	
Sacramento, California	
Attn: Technical Information Office	98-100
Thiokol Chemical Corporation	
Wasatch Division	
Box 524	
Brigham City, Utah	
Attn: Library Section	101-102
Olin Mathieson Chemical Corporation	
Research Library 1-K-3	
275 Winchester Avenue	
New Havaen, Connecticut	
Attn: Mail Control Room	
Miss Laura M. Kajuti	103-104
•	
Shell Development Company	
4560 Horton Street	
Emeryville 8, California	105
•	
Hughes Tool Company	
Aircraft Division	
Culver City, California	106
U. S. Borax Research Corporation	
412 Crescent Way	
Anaheim, California	107

Ethyl Corporation P. O. Box 3091, Istrouma Branch Baton Rouge, Louisiana	108
Peninsular Chemical Research Incorporated	
1103-5 N. W. 5th Avenue	
P. O. Box 3597, University Station	
Gainesville, Florida	109
E. I. duPont deNemours and Company	
Eastern Laboratory	
Gibbstown, New Jersey	
Attn: Mrs. Alice R. Steward	110
Ethyl Corporation	
Research Laboratories	
1600 West Eight Mile Road	
Ferndale, Michigan	
Attn: E. B. Rifkin, Assistant Director,	
Chemical Research	111
The Dow Chemical Company	
Security Section	
Box 31	
Midland, Michigan	
Attn: Dr. R. S. Karpuik	
1710 Building	112
Minnesota Mining and Manufacturing Co.	
900 Bush Avenue	
St. Paul 6, Minnesota	
Attn: Dr. William S. Friedlander	
VIA: Mr. H. G. Zeman	
Security Administrator	113-114
Esso Research and Engineering Co.	,
Chemicals Research Division	
P. O. Box 51	
Linden, New Jersey	
Atin: Dr. J. P. Longwell	
VIA: Chief, New York Ordnance District	
U. S. Army	
770 Broadway, New York 3, New York	
Attn: Facilities and Resources Branch	115

American Cyanamid Company 1937 W. Main Street	
Stamford, Connecticut	
Attn: Dr. A. L. Pieker	116
	110
Hercules Powder Company	
Bacchus Works	
•	
Magna, Utah	
Attn: Librarian	117
Monsanto Chemical Company	
Boston Laboratories	
Everett, Massachusetts	
Attn: Library	118
Allied Chemical Corporation	
General Chemical Division	
Research Laboratory, P. O. Box 405	
Morristown, New Jersey	
Attn: L. J. Wiltrakis, Security Office	119
National Cash Register Co.	
Dayton 9, Ohio	
Attn: Mr. B. Treadwell	120
Callery Chemical Company	
Research and Development	
Callery, Pennsylvania	
Attn: Document Control	101
Aun: Document control	121
The B. F. Goodrich Company	
Research Center	
Brecksville, Ohio	
Attn: Charles H. Stockman	122
Pennsalt Chemicals Corporation	
Box 4388	
Philadelphia 18, Pennsylvania	
Attn: Dr. G. Barth-Wehrenalp	123
-	`
Dr. Charles S. Waring	
Asst. Technical Director of Research	
U. S. Naval Ordnance Test Station	
China Lake, California	124
with the second se	*47

Space Technology Laboratory, Inc. 5730 Arbor-Vitae Street Los Angles 45, California Attn: Mr. Robert C. Anderson	125
Aeroprojects, Inc.	
310 East Rosedale Avenue	
West Chester, Pennsylvania	100
Attn: C. D. McKinney	126 <sup>.</sup>
United Technology Corp.	
P. O. Box 358	
Sunnyvale, California	
Attn: Librarian	127
Aerojet-General Corporation	
11711 South Woodruff Avenue	
Downey, California	
Attn: Florence Walsh	
Librarian	128
Rocket Power/Talco	
Research Laboratories	
3016 East Foothill Boulevard	
Pasadena, California	100
Attn: Dr. Milton Farber	129
Aerospace Corporation	
P. O. Box 95085	
Los Angeles 45, California	
Attn: Library - Documents	130-131
Thiokol Chemical Corp.	
Rocket Operations Center	
P. O. Box 1640	
Ogden, Utah	
Attn: Librarian	132
British Defence Staff	
British Embassy	
3100 Massachusetts Avenue	
Washington, D. C.	
Attn: Scientific Information Officer	
VIA: Chief, Bureau of Naval Weapons	
Department of the Navy	
Washington 25, D. C.	
Attn: DSC-3	133-136

Defence Research Member Canadian Joint Staff(W) 2450 Massachusetts Avenue, N. W. Washington 8, D. C. VIA: Chief, Bureau of Naval Weapons Department of the Navy	
Washington 25, D.C.	
Attn: DSC-3	137-140
Polaris Project Management Office, NPP	141
rotaris a lojoot management office, 1111	141
Quality Assurance Department, NPP	142
during input ance populations, 111	174
Braduction Donastmant	143
Production Department	140
Mashartaal Tilaaana MDD	144 145
Technical Library, NPP	144-145
	110 100
Research and Development Department, NPP	146-162
Naval Propellant Plant Files	163-167

Ł

the second	a and an and a second
S-åriazines S-åriazines 2,4,6-Tris[2,2,2- tris(nitroxymethyl) ethoxy]-s-triazine 2,4,6-Trihydrazino- s-triazine per- chlorate 2,4,6-Tris(trifluoro- ethoxy)-s-triazine 2,4,6-Tris(tribromo- ethoxy)-s-criazine	S-triazines 2, 4, 6-Tris [2, 2, 2- tris (nitroxymethyl) ethoxy]-s-triazine 2, 4, 6-Trihydrazino- s-triazine per- chlorate 2, 4, 6-Tris (trifluoro- ethoxy)-s-triazine 2, 4, 6-Tris (tribromo- ethoxy)-s-triazine
i i i i i i i i i i i i i i i i i i i	2 <sup>2</sup> 4 <sup>2</sup> 3 <sup>3</sup> 5 <sup>1</sup> 1 <sup>1</sup>
Naval Propellant Plant, Indian Head, Maryland (NAVWEPS REPORT 7109) SYNTHESIS AND PROPERTIES OF SOME CYANURIC CHLORIDE DERIVA- TIVES (U). By M. S. Chang and A. J. Matuszko. 11 May 1962 20 p. (TR 116) UNCLASSIFIED Cyanuric chloride was reacted with several negatively substituted primary alcohols with fluoro, bromo, nitro, or nitroxy groups as electronegative sub- stituents. Trifluoroethanol, (over)	S-triazines 2, 4, 6-Tris[2, 2, 2- tris(nitroxymethyl) 2, 4, 6-Tris[2, 2, 2- tris(nitroxymethyl) 2, 4, 6-Trihydrazino- 2, 4, 6-Trihydrazino- 2, 4, 6-Trihydrazino- 2, 4, 6-Tris(trifluoro- ethoxy)-s-triazine 2, 4, 6-Tris(trifluoro- 2, 4, 6-Tris(trifluoro- ethoxy)-s-triazine 2, 4, 6-Tris(trifluoro- ethoxy)-s-triazine ethoxy)-s-triazine stituents. Trifluoroethanol. (Over)
<ol> <li>S-triazines</li> <li>S-triazines</li> <li>2,4,6-Tris[2,2,2- tris(nitroxymethyl) ethoxy]-s-triazine</li> <li>2,4,6-Trihydrazino- s-triazine per- chlorate</li> <li>2,4,6-Tris(trifluoro- ethoxy)-s-triazine</li> <li>2,4,6-Tris(tribromo- ethoxy)-s-triazine</li> </ol>	
Naval Propellant Plant, Indian Head, Maryland (NAVWEPS REPORT 7109) SYNTHESIS AND PROPERTIES OF SOME CYANURIC CHLORIDE DERIVA- TIVES (U). By M. S. Chang and A. J. Matuszko. 11 May 1962 20 p. (TR 116) UNCLASSIFIED Cyanuric chloride was reacted with several negatively substituted primary alcohols with fluoro, bromo, nitro, or nitroxy groups as electronegative sub- stituents. Trifluoroethanol, (OVer)	Naval Propellant Plant, Indian Head, Maryland (NAVWEPSREPORT 7109) SYNTHESIS AND PROPERTIES OF SOME CYANURIC CHLORIDE DERIVA- TIVES (U). By M. S. Chang and A. J. Matuszko. 11 May 1962 20 p. (TR 116) UNCLASSIFIED Cyanuric chloride was reacted with several negatively substituted primary alcohols with fluoro, bromo, nitro, or nitroxy groups as electronegative sub- stituents. Trifluoroethanol. (over)

The second states and states

1.264

ł,

(iz

\$

6 5 yr 40 .

•

8...

2, 4, 6-Tris [2, 2, 2- tris(nitroxymethyl) ethoxy] -s-triazine 2-Chloro-4, 6-bis(2- methyl-2-nitropro- poxy) -s-triazine 2, 4, 6-Tris(2-methyl- 2-nitropropoxy) -s- triazine Chang, M. S. Matuszko, A. J.	2, 4, 6-Tris [2, 2, 2- tris (nitroxymethyl) ethoxy] -s-triazine 2-Chloro-4, 6-bis(2- methyl-2-nitropro- poxy) -s-triazine 2, 4, 6-Tris(2-methyl- 2-nitropropoxy) -s- triazine Chang, M. S. Matuszko, A. J.
ні <sup>8</sup> <sup>2</sup> 6.	н. <sup>2</sup> 6.
<ul> <li>2, 4, 6-Tris [2, 2, 2- tris(nitroxymethyl)</li> <li>tris(nitroxymethyl)</li> <li>tris(nitropropoxy)-s-triazine</li> <li>triszine</li> <li>tribydrazino-s-triazine was obtained, but no perchlorate derivatives of ami-noazido-s-triazines.</li> </ul>	tribromoethanol, pentaerythritol trini- trate, and pentaerytinritoldinitrate pro- duced completely substituted reaction products. Di- and tri-substituted prod- ucts were obtained with 2-methyl-2- nitro-1-propanol with its tertiary nitro group, but none from alcohols with pri- mary and secondary nitro groups. The product from the reaction with the po- tassium salt of nitroform gradually de- composed. The monoperchlorate salt of trihydrazino-s-triazine was obtained, but no perchlorate derivatives of ami- noazido-s-triazines.
	2, 4, 6-Tris [2, 2, 2- tris(nitroxymethyl) ethoxy] -s-triazine 2-Chloro-4, 6-bis(2- methyl-2-nitropro- poxy)-s-triazine 2, 4, 6-Tris(2-methyl- 2-nitropropoxy)-s- triazine Chang, M. S. Matuszko, A. J.
tribromoethanol, pentaerythritol trini- trate, and pentaerythritol dinitrate pro- duced completely substituted reaction products. Di- and tri-substituted prod- ucts were obtained with 2-methyl-2- nitro-1-propanol with its tertiary nitro group, but none from alcohols with pri- mary and secondary nitro groups. The product from the reaction with the po- tassium salt of nitroform gradually de- composed. The monoperchlorate salt of trihydrazino-s-triazine was obtained but no perchlorate derivatives of ami- nitro-s-triazines.	tribromoethanol, pentaerythritol trini- trate, and pentaerythritol dinitrate pro- duced completely substituted reaction products. Di- and tri-substituted prod- ucts were obtained with 2-methyl-2- nitro-1-propanol with its tertiary nitro group, but none from alcohols with pri- mary and secondary nitro groups. Tho 8. product from the reaction with the po- tassium sal's of nitroform gradually de- composed. The monoperchlorate salt of trihydrazino-s-triazine was obtained. It. noazido-s-triazines.

,

- .

and the second second

71.

÷.,.