

Environmentally Acceptable Alternatives To Existing Primary Explosives

Replacements for lead azide, lead styphnate and tetrazene



John Fronabarger Michael Williams Pacific Scientific EMC., Chandler, AZ USA

Magdy Bichay NSWC-IH, Indian Head, MD USA

Technical Portions of this Presentation ITAR Approved 30Sept09 Ref. 09-S-2870





Environmental:

>95% of all shooting, missile launches and explosions within the military or police force are done exclusively for training purposes in "friendly" areas.

In addition to the energetic materials themselves, one has to consider the materials used in manufacture, use and decommissioning/disposal of these materials in friendly areas.

Lead azide (LA) and lead styphnate (LS) are two widely used materials responsible for dangerously high levels of lead found at some firing ranges. Clean-up of heavy metal waste is extremely costly.

Safety:

NAVSEA Instruction 8020.3A (1986) – Limits use of LA in Navy ordnance – in non-hermetic systems LA may generate hydrazoic acid, a gas which can migrate and react to form unstable copper azide - fatalities have occurred.

Regulatory:

Executive Order 12856 (1993) – Issued to reduce/eliminate procurement of hazardous substances and chemicals by federal facilities. Included directives to use acquisition programs encouraging new technologies and building markets for environmentally friendly products.

EPA (TSCA) – frowns on the use of lead, mercury, barium and other heavy metals as well as perchlorate.

National Security:

There is currently *NO* U.S. Manufacturer of LA - \sim 1 ton/year is used for military items all of which comes from a diminishing stockpile produced in the 1950-60's and which has age related issues.

LS has only limited industry availability as it is made for captive use only by military/commercial ammunition facilities.





Lead Styphnate:

Major ingredient in stab and percussion primers, used as ignition element in hot-wire devices – high pressure output *PSEMC has synthesized/evaluated 13 different compounds in effort to find a replacement for LS*

KDNP appears suitable as a drop-in replacement and offers high performance

KDNP was approved as safe and suitable for service use and qualified for weapons development in Feb2009

Lead Azide:

Most well known of the energetic inorganic azides, used widely in detonators/primers to initiate secondary explosives RD1333 – Most sensitive/high performance, 98.7% with carboxymethylcellulose added to control particle characteristics PVA – Also high performance, 96% with polyvinyl alcohol as crystal modifier DLA – Least sensitive/best for safety/handling, 93% with dextrin crystal modifier (spherical) Attempts to replace have been ongoing for 3 decades and include CP, ClCP, BNCP, DXN-1, cyanuric triazide *PSEMC has synthesized/evaluated 33 different compounds in effort to find a drop-in replacement for RD1333* DBX-1 appears suitable as a drop-in replacement and offers advantages over RD1333

PSEMC was awarded (with NSWC-IH and LANL) an R&D 100 award for work leading up to DBX-1 and KDNP.

Tetrazene:

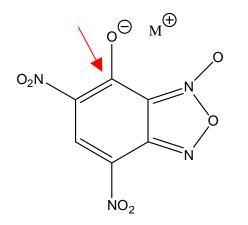
Explosive high nitrogen material used for sensitization of a variety of priming compositions (mil/com ammunition) Tetrazene is a high nitrogen material containing no heavy metals but has low hydrolytic and thermal stability Extremely impact and friction sensitive.

PSEMC is currently involved, under contract with ONR, in a project to find a high stability replacement Iso-DTET has sensitivity equivalent to tetrazene with high thermal and water stabilities





KDNP is based on KDNBF and has a similar structure but KDNBF is a Jackson-Meisenheimer adduct while KDNP is a true salt. Difference apparent when considering DSC temperatures.

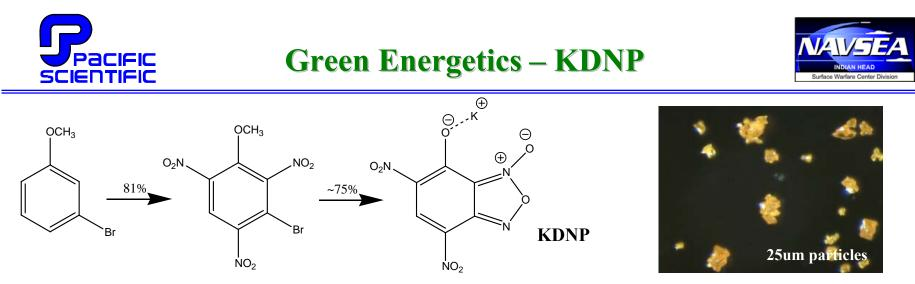


4,6-Dinitro-7-hydroxybenzofuroxan, salt MDNP Safe Journal, Vol 35, #1, 14 (2007)

DSC exo 271°C

Potassium dinitrohydroxy hydrobenzofuroxan KDNBF Jackson-Meisenheimer adduct Well known material introduced 1950's

DSC exo 217°C



KDNP (4,6-dinitro-7-hydroxybenzofuroxan, potassium salt) is currently prepared via a 2-step process a recrystallization step allows full control of particle size and tailoring for specific use (bridgewire vs. primer) other synthetic methods for preparation are currently being evaluated at PSEMC and NSWC-IH

Like LS, KDNP is a fast deflagrating material with good thermal stability and safe handling characteristics

KDNP has been evaluated vs. LS successfully in a variety of applications including

CCU-63 Impulse Cartridge – in a bridgewire slurry mix

TOW Missile Initiator Units - pressed onto bridgewire

PVU-12/A Percussion Primers – a component of primer mix (with tetrazene)

RSCB - as consolidated/unconsolidated output

Various pressure-time (closed bomb) tests – has higher impetus, equivalent ignition time and faster rise time vs. LS KDNP will easily ignite common propellants (Black Powder, BKNO₃, Red Dot, HiTemp, etc)

PSEMC completed Compound Qualification Testing on KDNP per NAVSEAINST 8020.5C in 2008 PSEMC and NSWC-IH are currently working alternate syntheses/MANTECH scale-up projects KDNP



Green Energetics – KDNP





DEPARTMENT OF THE NAVY Naval Sea Systems Command 1333 ISAAC HULL AVE, SE WASHINGTON NAVY YARD, DC 20376

IN REPLY REFER TO 8020 Ser N831/183 9 Feb 09

From: Commander, Naval Sea Systems Command

- Subj: QUALIFICATION OF KDNP PRIMARY EXPLOSIVE
- Ref: (a) NAVSEAINST 8020.5C of 5 May 00 (b) Technical Manual SW010-AG-ORD-010
- Encl: (1) NAVSURFWARCENDIV Indian Head ltr 8020 Ser E216/12 of 14 Apr 08

1. KDNP (potassium 5, 7-dinitro-[2, 1, 3]-benzoxadiazol-4-olate 3-oxide) is a new primary explosive developed as a possible replacement for lead styphnate. KDNP has the potential for use ir a wide range of explosive component applications and offers significant improvements in its environmental characteristics.

2. Based on the technical data provided in enclosure (1), the Naval Sea Systems Command hereby qualifies KDNP as a primary explosive in accordance with the requirements of reference (a). Qualification does not imply Final (Type) Qualification. Final (Type) Qualification requires further testing and approval in accordance with reference (a).

3. To date, KDNP has only been synthesized in small batch sizes. It is reasonable to expect that some changes in purity and morphology may be encountered when the synthesis is scaled up to production level batch sizes, possibly affecting sensitivity or performance properties. These possible changes must be investigated during any subsequent Final (Type) Qualification process.

4. For Commander, Naval Surface Warfare Center, Indian Head Division: Request incorporate KDNP into reference (b) identifying it as safe and suitable for service use and gualified for weapon development.

Lam 14. Des

LAURA M. DESIMONE By direction

PATENTS PENDING

"KDNP is a green replacement for lead styphnate"

"Naval Sea Systems Command hereby qualifies KDNP as a primary explosive in accordance with the requirements of NAVSEAINST 8020.5C"

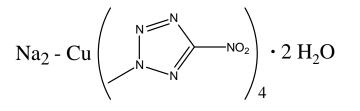
"Request incorporate KDNP into SWO10 identifying it as safe and suitable for service use and qualified for weapons development."






DBX-1 Background

Composition:



Four nitrotetrazoles are complexed with Cu(II)



This material has lower output compared to LA - dead presses at high loading pressures *Terrible* particle habit/morphology

Attempts to reduce Cu(II) to Cu(I) with hydrazine gave crude DBX-1 (Sept 05') Attempt substitute water with coordinating ligand (carbohydrazide) (Nov 05') (Dr. Al Stern – NSWC-IH)

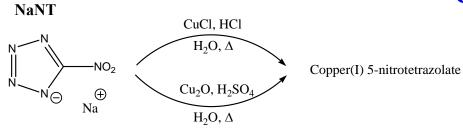
Modifications of these studies led to discovery of DBX-1

LANL-Proceedings of the National Academy of Sciences DOI: 10.1073/pnas.0600827103





Copper(I) Complex of 5-Nitrotetrazole



Use of conventional laboratory techniques & equipment...


Starting materials added at front end


Unusual reaction – brown slurry to crystals

variable crystallization induction periods

DBX-1 isolated ~1 hour


Have evaluated variations – ratios, heating, acid etc.















Copper(I) Complex of 5-Nitrotetrazole (DBX-1)

Analysis of DBX-1:

• 5-Nitrotetrazolate content:

UV-Vis analysis of NaOH extract:

NT: 65.30 (257nm, pH ~8.0); Theory 64.22 (1:1, 5-NT:Cu)

• Estimated Copper Content:

Residue (assumed to be Cu_2O) from UV analysis:

Cu: 35.06; Theory: 35.78

(Filtered solution from NaOH treatment was slightly blue before dilution, slight loss of Cu)

• Electrolytic Copper Content Platinum cathode 35.60%

X-Ray confirmed 1:1 of 5-NT and Cu

• Density: (He pycnometry) 2.59g/cm³, (X-ray) 2.58g/cm³





DBX-1 Sensitivity Testing

Essentially Equivalent to Lead Azide

| | | SC minute) | ІМРАСТ | | C TION 1 BAM) | DENSITY | High Res TGA | ESD |
|-------------|-------|---------------|---------------------------|---------|-------------------------|---------------|----------------------|---------|
| SAMPLE | Onset | Peak | (J) (Ball Drop) | No Fire | Low Fire | (g/cc) TMD | Onset of Wt. Loss | (LEESA) |
| DBX-1 | 329°C | 337°C | 0.040±0.010 | 0g | 10g | 2.59 (Cu) | 260 °C | 12µJ |
| LA (RD1333) | 332°C | 341°C | 0.050 ± 0.004 | 0g | 10g | 4.80 (Pb) | 166 °C | 6.75µJ |

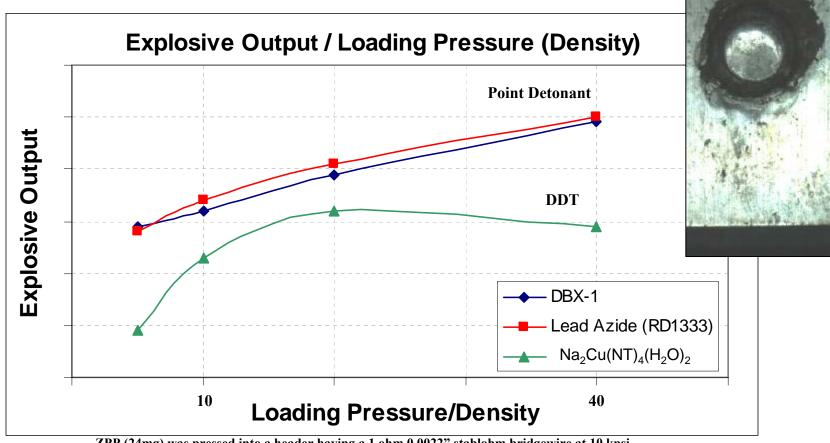
Low temperature weight loss for lead azide due to trace oxygen present in TGA system An apparent disadvantage of lead azide compared to DBX-1







DBX-1 Output Testing

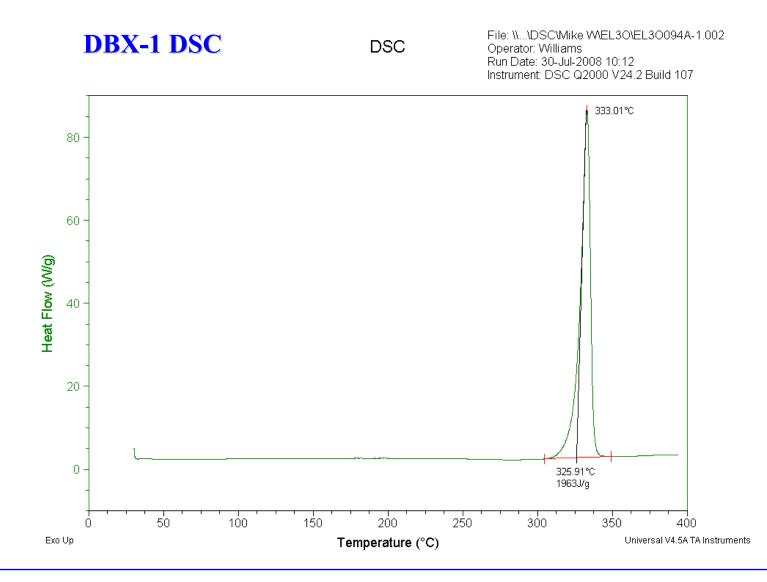


ZPP (24mg) was pressed into a header having a 1 ohm 0.0022" stablohm bridgewire at 10 kpsi. Materials were loaded into stainless steel cans having a 7 mil wall thickness and pressed 5,10,20,40. The units were loaded into fixtures and fired (4uf cap, 300V) onto 1" aluminum blocks

For DDT processes, explosive output increases with loading pressure until a maximum is reached then explosive output decreases (dead pressing). Not the case with LA OR DBX-1.



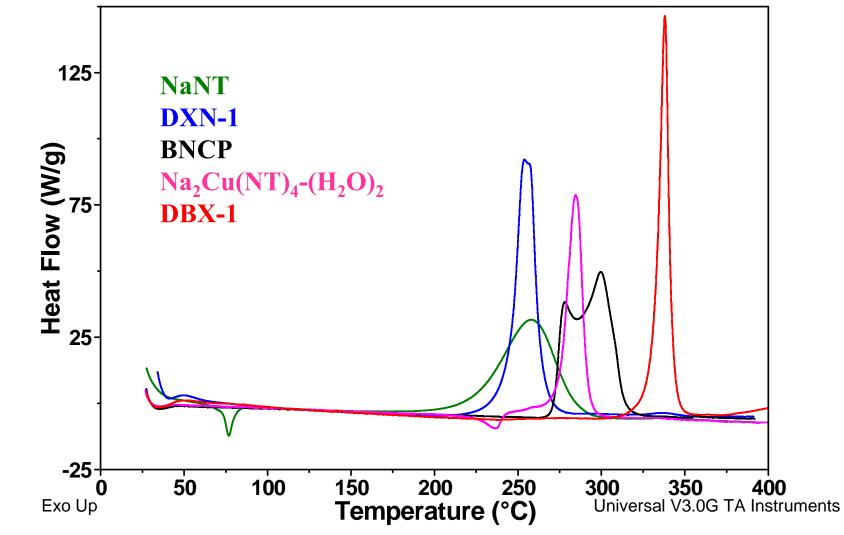








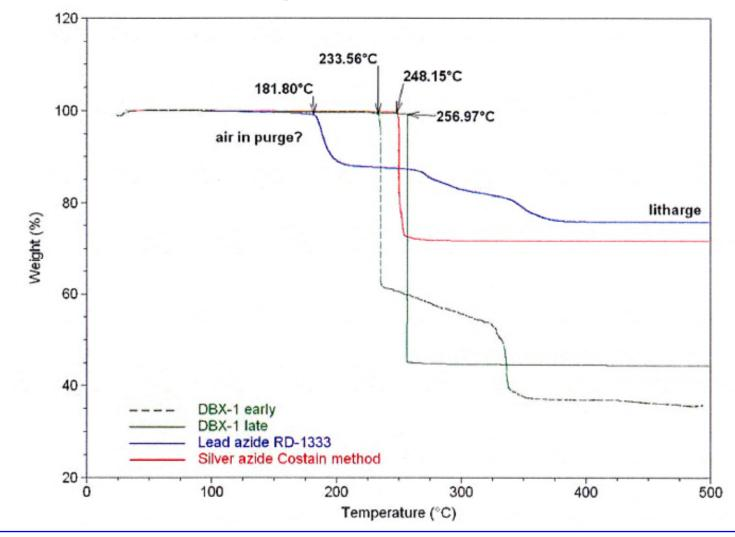
DBX-1 DSC Comparison





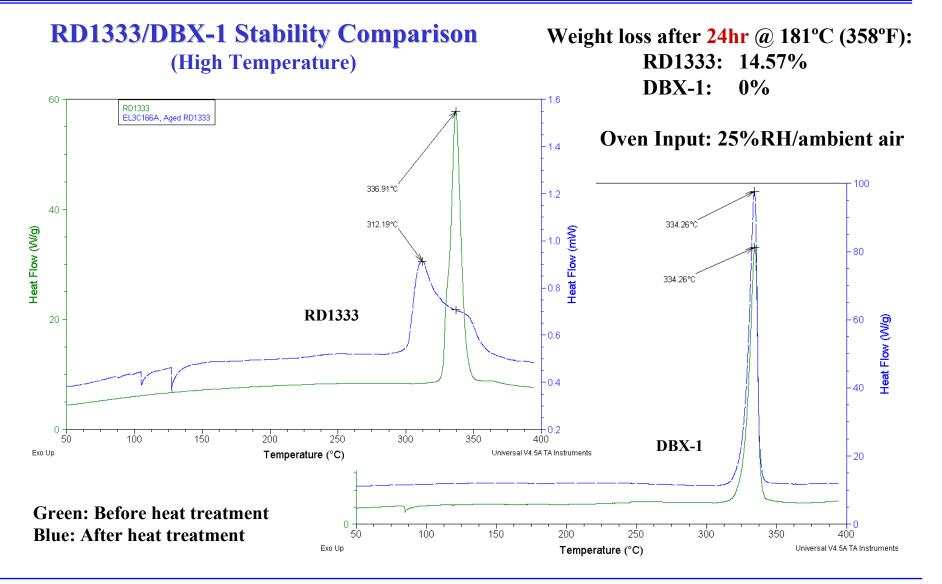


High Resolution TGA













NSWC-IH Contracts:

Compound Qualification 8020.5C Project

Test procedures called out in MIL-STD-1751 (NATO AOP-7)

60g of DBX-1 prepared and crossblended in appropriate solvent
age material at 70°C and ambient humidity for 1 yearN00714-06-C-0079
N00178-04-D-4149Investigate safety characteristics (impact, friction, DSC, ESD)
at T=0, T=6mo. and T=12mo. + "normally aged" at T=12mo.Run hot wire initiation tests (P12 units, constant current and cap. discharge) at each time
compare to RD1333Investigate compatibility with various bridgewires/metals/secondary explosivesPriming ability test (RDX, DBX-1 as in MIL-STD-1751)

Additional Testing:

Prepare 104477-202 detonators with LA "normal" and DBX-1 transfer charges for comparison Prepare NOL-130 primer mix with both DLA and DBX-1 and perform side by side safety tests Investigate a variety of chemical properties (hygroscopicity, solubility, density, etc.)

PSEMC Internal R&D:

Extensive work on the temperature capability of DBX-1 vs. RD1333 in oil patch hardware





DBX-1 8020.5C Study

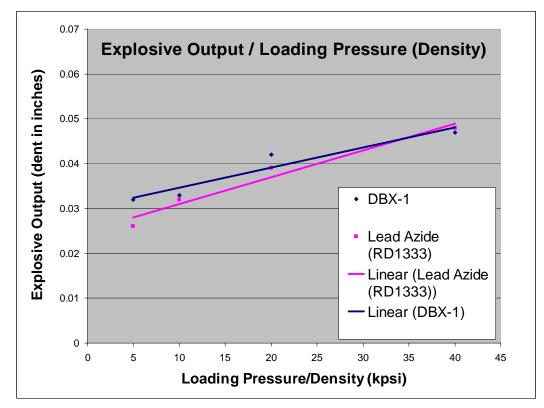
60.2g - 20 lots (3-4g ea.) of DBX-1 were prepared and evaluated (DSC, FTIR, photomicrograph) for acceptability

18 of these were crossblended while IPA moist

4 lots/15g each – unaged (T=0), aged 6 months @ 70C, aged 12 months @ 70C and "aged" 12 months at ambient temp/ 31% RH.



Repeated strong confinement to confirm crossblend's output properties







Molecular Formula: $C_2Cu_2N_{10}O_4$ Molecular weight: 355.20 Heat of Explosion: 911.59 cal/gm Density by pycnometry: 2.59 g/cc, (2.58 g/cc x-ray) Oxygen balance: 0% (to Cu) -9.01% (to Cu₂O) -18.02% (to CuO) Solubility: next slide Particle size: (EL3O094 crossblend) 10-40 µm Ignition temperature via hot stage: 1sec 356°C 5sec 351°C 10sec 345°C

X-ray structure: at right

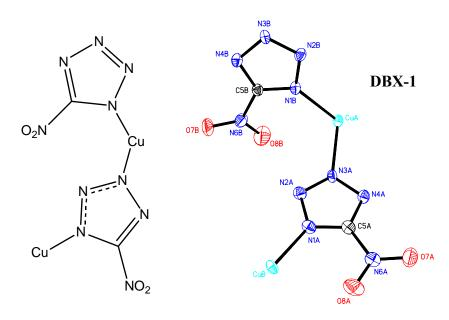
Heat of formation: 67.08 cal/gm

Vacuum Stability: 0.025g 100°C 48hrs: 0.470 mL/gram Thermal Conductivity: free powder 29.5°C: 0.03 W/mK Hygroscopity:

| Hygroscopicity at 25°C | Large Particle (EL3C106A) ~110um | Small Particle (EL3O009B)~20 um |
|------------------------|----------------------------------|---------------------------------|
| 24 hrs @ 31% RH | 0.01% | 0.02% |
| 72 hrs @ 31% RH | 0.05% | 0.07% |
| 7 days @ 31% RH | 0.07% | 0.07% |
| 24 hrs @ 74% RH | 0.03% | 0.03% |
| 72 hrs @ 74% RH | 0.03% | 0.05% |
| 7 days @ 74% RH | 0.03% | 0.06% |

Joint Armaments Conference – Dallas, TX 20May2010

Properties of DBX-1



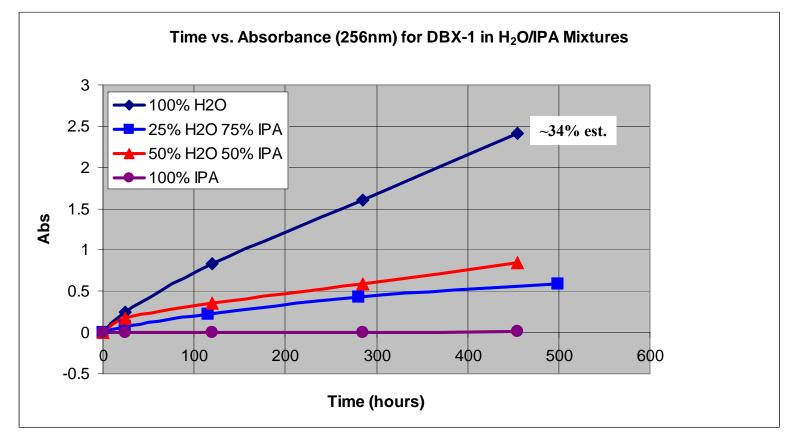
Damon Parrish, NRL





DBX-1 Stability/Solubility in IPA and Water

DBX-1 slowly dissolves and decomposes to 5-nitrotetrazolate when put in direct contact with water. Observed by ultraviolet absorption spectroscopy at 256nm. Pronounced for small particle DBX-1 samples. The residual undissolved solids were determined to be unaffected DBX-1 as demonstrated by FTIR and DSC.



Increased 2-propanol content suppresses the decomposition of DBX-1 with neat 2-propanol having no reactive effect.



MINIMUM FIRE LEVEL

(µJ)

12 12

12 12

12

6.75



| CANDIDATE | NO-FIRELEVEL (gms) | MIN. FIRE LEVEL (gms) |
|------------------------------|-----------------------|--------------------------|
| DBX-1, T=0 | 0 | 10 |
| DBX-1, T=6 months | 0 | 10 |
| DBX-1, T=12 months | 0 | 10 |
| DBX-1, T=12 months (un-aged) | 0 | 10 |
| DBX-1, previous contract | 0 | 10 |
| RD1333 | 0 | 10 |

Friction Testing – Julius Peters small BAM

| CANDIDATE | IMPACT (J) |
|-------------------------------|-------------|
| DBX-1, T=0 months | 0.036±0.012 |
| DBX-1, T=6 months | 0.042±0.003 |
| DBX-1, T=12 months | 0.038±0.013 |
| DBX-1, T=12 months, (un-aged) | 0.037±0.004 |
| DBX-1, previous contract | 0.040±0.010 |
| RD1333 | 0.089±0.054 |

CANDIDATE

DBX-1, T=0 months

DBX-1, T=6 months DBX-1, T=12 months

RD1333

DBX-1, T=12 months, (un-aged) DBX-1, previous contract **Impact Testing – Ball Drop Instrument**

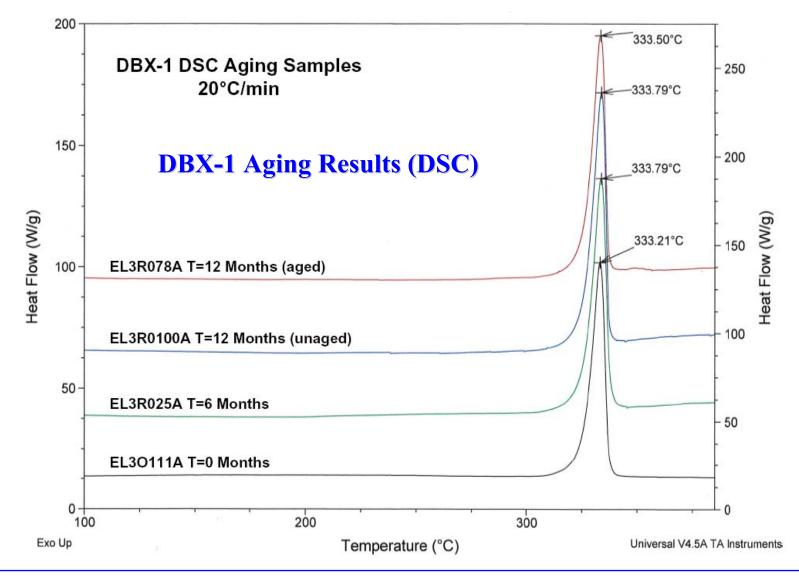
ESD Testing - LEESA

| | DBX-1 | 8020.5C | Results |
|--|--------------|---------|---------|
|--|--------------|---------|---------|

| Joint Armaments | Conference – | Dallas. TX | 20Mav2010 |
|-----------------|--------------|------------|------------------|











Hot Wire Initiation Test on DBX-1 per 8020.5C

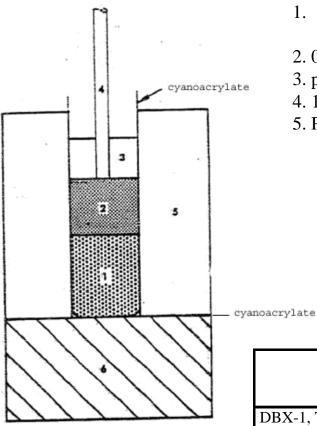
| Material | Aging | Bridge | Constant Current | | | Cap. Discharge | |
|----------|------------|----------|------------------|--------------------|-------------------|-------------------------|--------------------------|
| | | Tophet C | Mean (amps) | AF 99.9% (amps) | NF 0.1% (amps) | Mean (volts, mf) | Stored Energy (mJ) |
| RD1333 | | 0.001 | 0.299±0.009 | 0.326 | 0.272 | 79.99±3.44, 1.0 | 3.20 |
| | | 0.0005 | 0.132±0.008 | 0.157 | 0.108 | 143.55±35.84, 0.1 | 1.03 |
| DBX-1 | T=0 | 0.001 | 0.252±0.017 | 0.304 | 0.201 | 77.62±0, 1.0 | 3.01 |
| | | 0.0005 | 0.106±0.005 | 0.121 | 0.092 | 122.89±6.42, 0.1 | 0.76 |
| DBX-1 | T=6 m | 0.001 | 0.244±0.010 | 0.276 | 0.212 | 79.62±10.94, 1.0 | 3.17 |
| | | 0.0005 | 0.105±0.005 | 0.120 | 0.090 | 126.77±7.82, 0.1 | 0.80 |
| DBX-1 | T=12 m | 0.001 | 0.228±0.014 | 0.272 | 0.183 | 80.74±1.08, 1.0 | 3.26 |
| | | 0.0005 | 0.106±0.007 | 0.127 | 0.086 | 138.23±1.10, 0.1 | 0.96 |
| DBX-1 | Controlled | 0.001 | 0.246±0.028 | 0.332 | 0.160 | 85.31±1.01, 1.0 | 3.64 |
| | | 0.0005 | 0.110±0.007 | 0.131 | 0.090 | 130.32±1.09, 0.1 | 0.85 |

30 unit Bruceton run with P-12 units (BuOrd Drawing 1386180) loaded with 20mg of test material Constant Current Bruceton: current applied for 10s in steps of 10mA, current constant to ±2% Capacitor Discharge Bruceton: used 0.1 OR 1.0 mfd capacitor and 0.3 log unit voltage steps





Priming Ability Test on DBX-1 per 8020.5C



- 200mg RDX, pressed at 10kpsi in an 5052 aluminum cup (0.295" OD, 0.262" ID, 2.985" length)
 0.01g to 0.10g RD-1333 or DBX-1 samples, weight determined by Bruceton
 plastic spacer to hold fuze, seal can – positioned at top of can
- 4. 1020 Steel plate dent block, 1" OD, 0.5" think
- 5. PMMA holder 1.25" long, 1" OD

A charge of between 0.10g and 0.010g of primary (either RD1333 or DBX-1) was weighed out and poured into the can (loose loaded) on top of the RDX charge. Safety fuze lit with electric match.

In both the RD1333 (MIL-L-46225, LN40148) and DBX-1 tests it was determined that a loose charge of 0.010g was insufficient to cause detonation of the RDX charge. Larger loads (0.025 or 0.040g) gave go/no-go results.

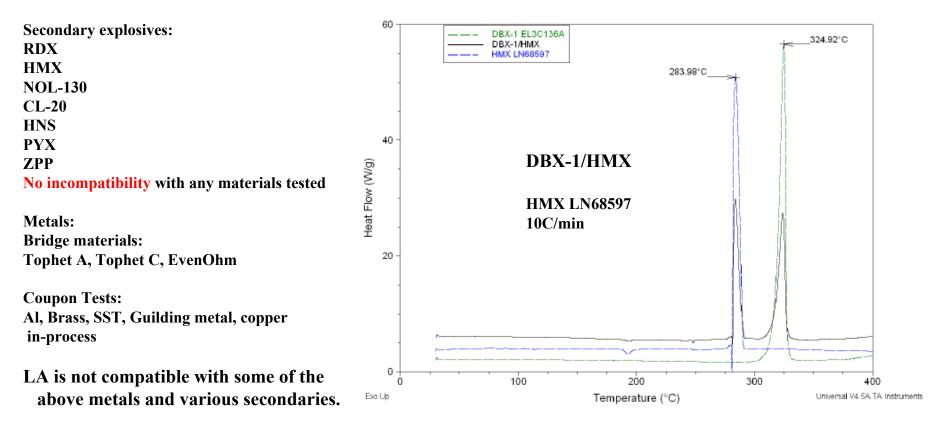
| | Priming Ability Test (Bruceton Analysis) | | | | |
|-------------------------------|--|------------|--|--|--|
| CANDIDATE | Level 50 ₀ (gms) | σ_0 | | | |
| DBX-1, $T=0$ months | 0.0263 | 0.0066 | | | |
| DBX-1, T= 6 months | 0.0279 | 0.0059 | | | |
| DBX-1, T= 12 months | 0.0256 | 0.0067 | | | |
| DBX-1, T= 12 months (un-aged) | 0.0250 | 0.0108 | | | |
| RD1333 | 0.0288 | 0.0093 | | | |





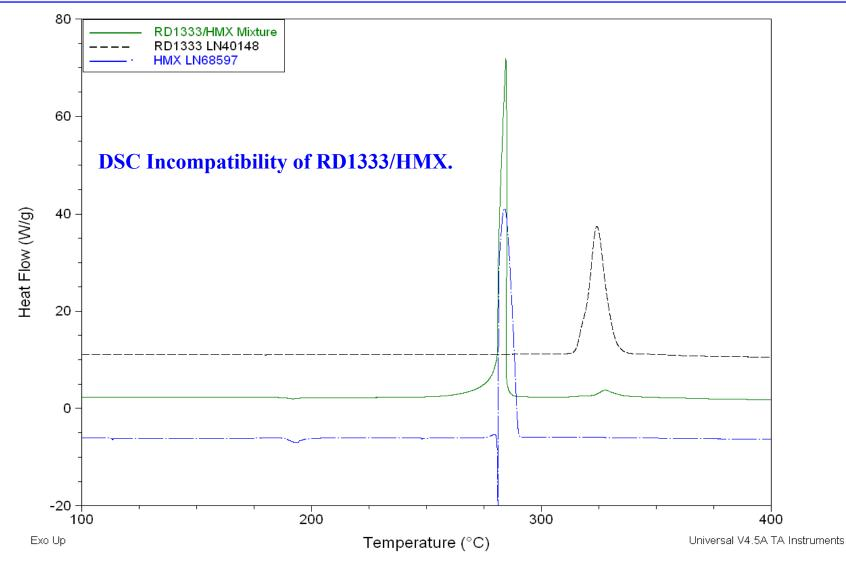
DBX-1 Compatibility with Various Secondaries

DBX-1 has demonstrated compatibility with:







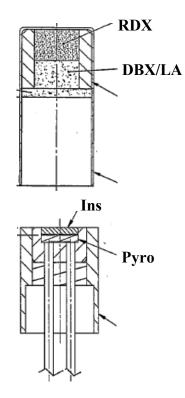






DBX-1 104477-202 Detonator ATP Results

| Samples | Temperature | I (amp) | Function Time (DLA) | Function Time (DBX-1) | Dent (DLA) | Dent (DBX-1) |
|---------|-------------|---------|---------------------------|-----------------------------|---------------|-----------------|
| | | | | | | |
| 1-10 | Ambient | 3.9 | 3.71 0.58 | 3.68 0.33 | 0.0141 | 0.0149 |
| 11-20 | 200°C | 4.0 | 3.24 0.32 | 3.17 0.15 | 0.0134 | 0.0138 |
| 21-30 | -65°C | 3.8 | 4.44 0.59 | 4.14 0.51 | 0.0136 | 0.0140 |



ALL UNITS FUNCTIONED NORMALLY DBX-1 = HIGHER OUTPUT





PSEMC In-House Study to Evaluate Temperature Capabilities and Compatibility for DBX-1 Containing Components

| F-18 Directed Tests | s – Cookoff Testing | | |
|---------------------|-----------------------|-------------------------|---|
| Time (hrs) | DBX-1/HNS-I | RD1333/HNS-1 | HERMETICALLY SEALED WELD |
| , í | (°F/Dent – mils) | (°F/Dent – mils) | PRIMARY CHARGE (DBX-1 or RD1333) |
| 1 (MIL-I-23659) | 500/fired | 525/fired | BI770/GLASS PRIMER MIX OUTPUT CHARGE |
| | 475/no-fire (31 mils) | 500/no fire (20,2 mils) | |
| 12 (MIL-I- | 450/fired | 450/fired | |
| 23659) | 400/no-fire (31 mils) | 400/no-fire (22 mils) | "Fire Train only" |
| 50 | 340/no-fire (30 mils) | 340/no-fire (24 mils) | PRIMER CAP-BODY |
| Untreated | 29 mils | 27 mils | PSEMC Oilfield Component |

D 10 D' (1**T**)

F-18 Requirement: 300°F for 50hours (MIL-DTL-32122, 2005)

Had issues with RD1333/HNS at 340°F for 50 hrs so the requirement was reduced to 300°F.

During 50hr. high temp exposure (340°F/50hr), DBX-1 domes far less and has a greater dent compared to RD1333. No Compatibility Issues between DBX-1 and common secondary explosives were discovered during thermal conditioning DBX-1 is very stable alone, or as the primary explosive with secondary explosives at extremely high temperatures.

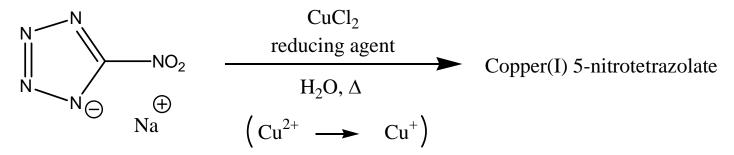
DBX-1/HNS combination exceeds the 50 hour 300°F requirement of the F-18 FIREX cartridge.

DBX-1/HNS combination will exceed 50 hour 339°F. DBX-1 will allow use of original 340°F for 50 hr requirement.....






New Preparation of DBX-1



No induction period for crystallization Reaction time 10-15 minutes Yield: 80% Particle size may be modified (larger)

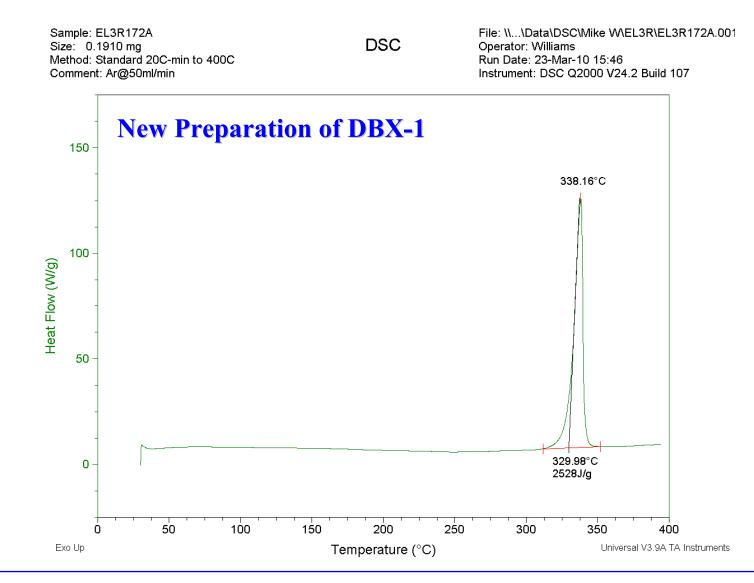
This process is suitable for scale-up

Normal analysis for DBX1 indicates this material made by this method is as good or better than previous lots



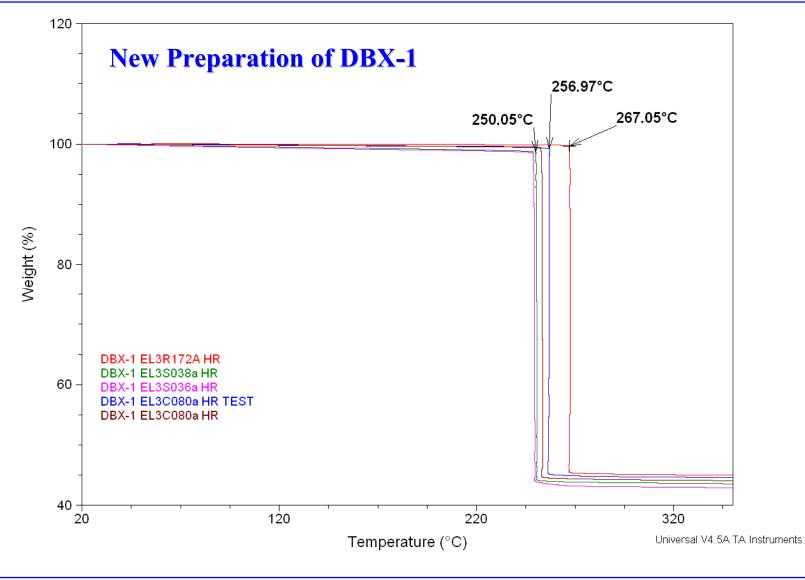
















DBX-1 Scale-Up



Remote Control

• Reactors – 1, 3, 20L

• Reaction – Addition and Reaction Filtration and Washing Dispensing and Weighing

Progress

• ~10g

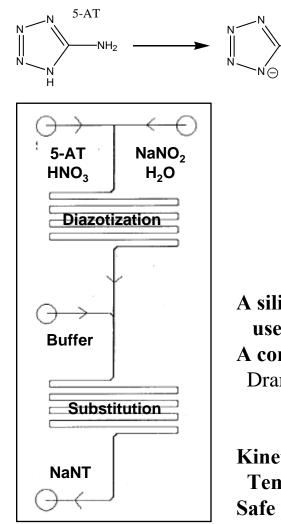
• ~25g


Designed and Fabricated by Franklin Engineering




NaNT







MIT/I2CHEM Reactor System



A silicon/glass based system which avoids use of (batch) copper(II) salts used to stabilize diazonium intermediate (only small amounts present) A continuous flow system which:

Dramatically increase safety – smaller quantities = reduced risk Increase quality – faster heat and mass transfer, no lot variability Improve efficiency – computer monitored, incorporation of analytical tools Kinetics analysis of both diazotization/substitution are finalized Temperature, pH, ionic strength, etc. assessed for maximum yield Safe production of 4.5 gm/hr NaNT achieved in single reactor system (83%)

US 7,253,288 August 2007


Production System: 40-50gm/hr





Completion of 8020.5C Program

• 8020.5C program completed Oct 2009, submitted for qualification



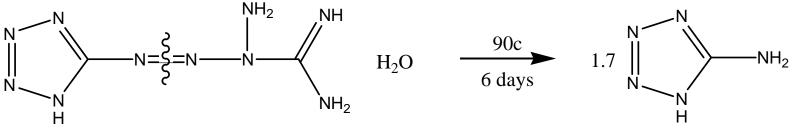




Tetrazene

Initially Prepared in 1910 by Roth and Hoffman Has found use as primer sensitizer as it is "non-toxic" (mercury fulminate) and non-corrosive Current primer mixes (NOL-130) generally contain 40% LS, 20% LA, 20% BaNO3 and 15% Sb₂S₃ Tetrazene is used as a sensitizer due to low impact and friction sensitivity levels

Tetrazene has *low thermal and hydrolytic stabilities* decomposes completely at 90°c in 6 days decomposes completely in boiling water



via guanyl azide intermediate

PSEMC Project – Improve thermal stability used in normal or high temperature applications Generate new materials cheaply and without utilizing toxic reactants or effluents

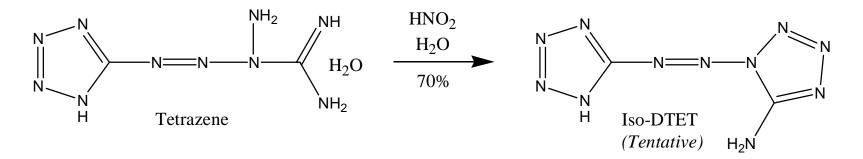
"Thermal Decomposition of Tetrazene at 90°C", Bird, R. and Power, A.J., Materials Research Laboratories Report MRL-R-710 (1978).

"The Kinetics and Thermochemistry of the Thermal Decomposition of the Initiating Explosive, Tetrazene,...", Whelan, D.J. and Fitzgerald, M.R., DSTO Aeronautical and Maritime Research Laboratory Report DSTO-TR-0450 (1996).





Preparation of Iso-DTET



Structure of Iso-DTET

Structure is undetermined at this time – structure elucidation in progress

•iso-DTET dissolves in 1N NaOH and is regenerated on treatment with concentrated HCl (weakly acidic?)

•iso-DTET exhibits partial solubility in concentrated hydrochloric acid

•iso-DTET is unaffected by the extended exposure to neat acetic anhydride or neat acetyl chloride at ambient

•refluxing of iso-DTET with acetic anhydride for 4 hours degrades it providing a non-energetic material melting at 210°C. Does iso-DTET have an amino group shown in the iso-DTET structure?

Equivalent weight based on KOH titration data is estimated at 160-175 (181)

X-ray structure: varying results with salts of Cu(II), Fe(II), Fe(III), Mn(II) and <u>Cs</u> – gives only starting material or hydrates working tetramethylammonium and tetraphenylphosphonium salts NMR: material very insoluble in common deuterated solvents, salts may offer better properties


"Iso-DTET"





Sensitivity of Iso-DTET

| SAMPLE | DSC (20°C/minute) | | | | | ESD (mJ) | | TGA % Wt Loss | |
|-----------|----------------------|-------|-------|------------|-------------|-------------|-------------|------------------|--|
| SAMITLE | Onset | Peak | (J) | No Fire | Low Fire | No Fire | Low Fire | @ 167 hrs | |
| Tetrazene | 138°C | 144°C | 0.021 | 1100 | 1200 | >7.43 | NA | 36.1% | |
| Iso-DTET | 208°C | 214°C | 0.016 | 800 | 900 | 3.30 | 4.18 | 3.5% | |

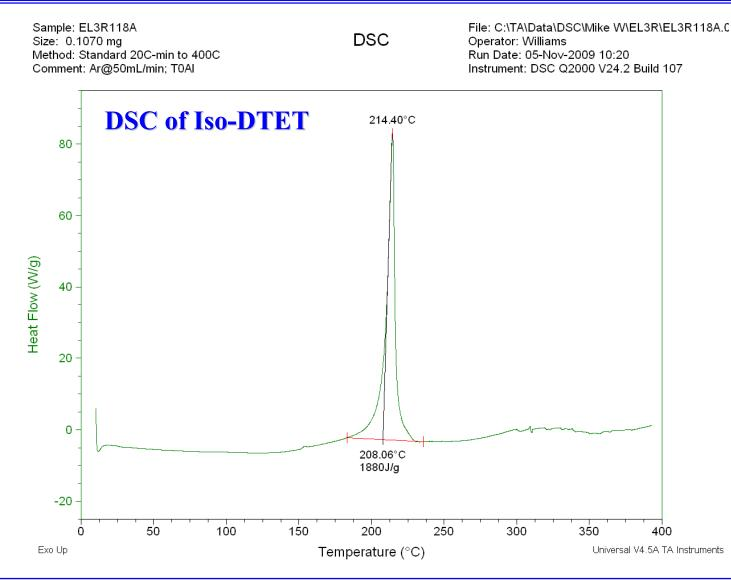


Joint Armaments Conference – Dallas, TX 20May2010

"Iso-DTET"



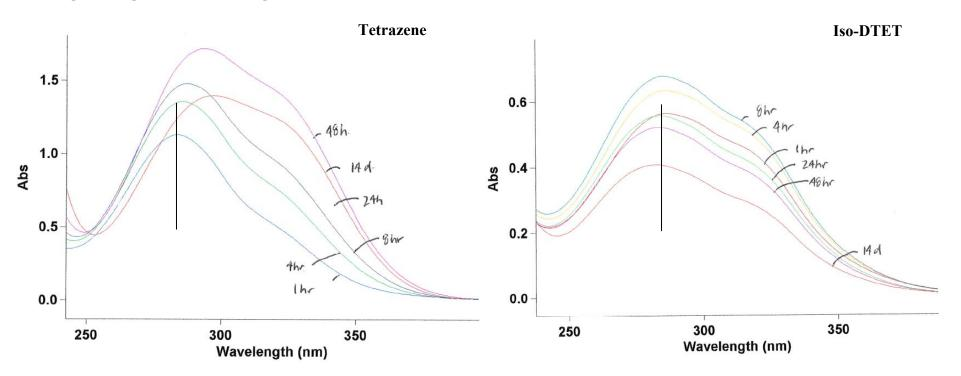








Hydrolytic Stability of Iso-DTET

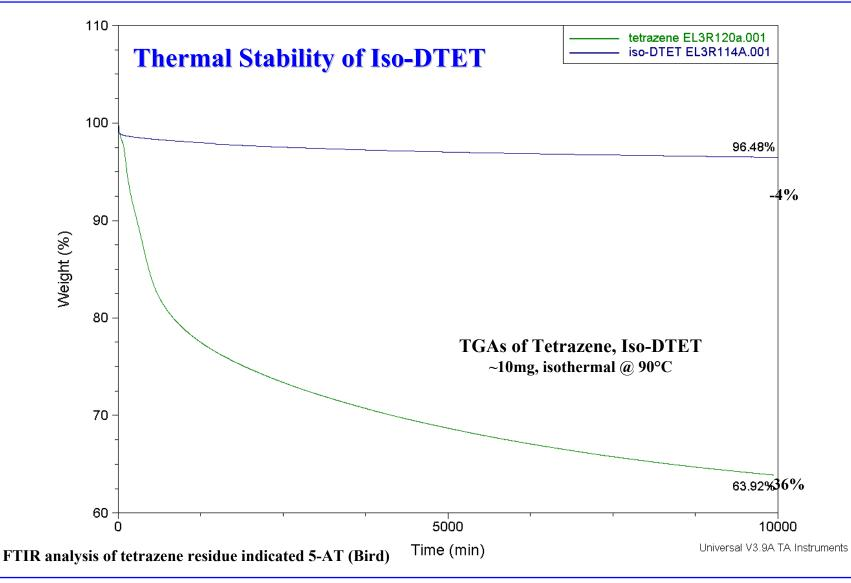


~0.50g suspended in 250mL of water, ambient conditions, sampled at indicated intervals Tetrazene – change in conc. over 8 hrs with bathochromic shift to 350nm and increased extinction below 250nm -degrades Iso-DTET – no shift over time **Residue**

Confirms hydrolytic instability of tetrazene while storage of Iso-DTET under aqueous conditions may be possible











Output Performance of DTET

30 primer cups were loaded with 21±2mg of mixture, pressed at 160lbs (10s dwell) into primer cups

20 shot Neyer analysis was performed with 3.35oz stainless steel ball, pin changed every 10 shots

BLS PN51-8593E LN GY19862 – un-milled, -#100 sieve Tetrazene, Iso-DTET - -#40 sieve

| 3 |
|----------------|
| |
| |
| |
| |
| PVU-1/A PRIMER |
| |
| |
| SECTION A-A |

0.048" firing pin, no closure over primer

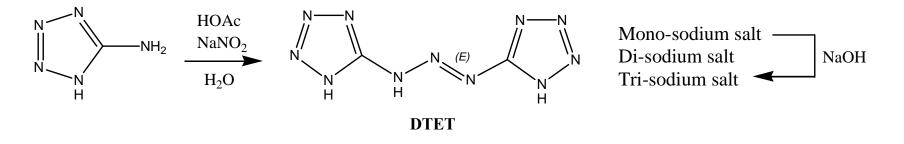
| Sample | Mu±σ | 0.001 Level | 0.999 Level | |
|-----------------------|-------------|-------------|-------------|--|
| 100% BLS (EL3Y003) | 12.5"±0" | 12.5 | 12.5 | |
| 95% BLS/ 5% Tetrazene | 4.92"±1.41" | 0.56 | 9.28 | |
| 95% BLS/ 5% Iso-DTET | 5.91"±0.42" | 4.60 | 7.21 | |





Preparation of DTET

DTET



Structure of DTET

DTET structure confirmed by X-ray analysis of calcium complex (Mike Sitzmann NSWC-IH)

DTET suffers from severe hydration issues (monosodium is ≥monohydrate) Di- and Tri- sodium salts are insensitive to impact and friction, also heavily hydrated Salt formation (Rb, Cs, Sr) have been attempted – varying hydration, poor particle morphology Attempting to prepare free acid, structure confirmation by NMR (material soluble in DMSO-d6)





DTET

Sensitivity of DTET

| SAMPLE | | SC minute) | IMPACT (J) | FRICTION (grams) | | ESD (mJ) | | TGA % Wt Loss |
|-----------|-------|---------------|---------------|---------------------|----------|-------------|----------|------------------|
| | Onset | Peak | | No Fire | Low Fire | No Fire | Low Fire | @ 167 hrs |
| Tetrazene | 138°C | 144°C | 0.021 | 1100 | 1200 | >7.43 | NA | 36.1% |
| DTET | 139°C | 156°C | >0.056 | >2075 | >2075 | - | - | - |

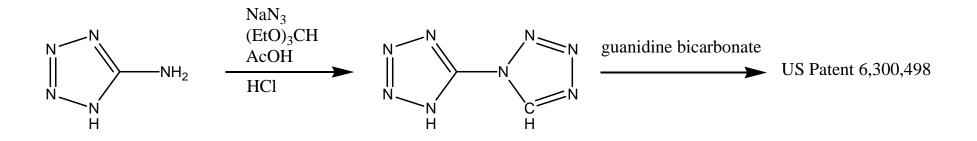
DTET (monosodium) has little thermal benefit, is lower friction/impact sensitivity compared to tetrazene





1,5'-Bitetrazole

Preparation of 1,5'-Bitetrazole



Prepared guanidine and triaminoguanidine salts Still under investigation



Acknowledgments



- Dr. Bill Sanborn PSEMC
- Dave Grum, Diane Ross, Paul Garber PSEMC
- Dr. Alfred Stern NSWC-IH
- Travis Thom NSWC-IH
- Dr. Brad Sleadd- NSWC-IH
- Dr. Pete Ostrowski Energetic Materials Technology
- Mike Sitzmann NSWC-IH (Ret.)
- Gerald Laib NSWC-IH
- John Hirlinger Picatinny
- Alex Schuman NSWC-IH
- Frank Valenta NSWC-IH
- Dr. Robert Chapman NAWC-CL
- Dr. Farhad Forohar NSWC-IH
- Dr. Phil Pagoria LLNL
- Dr. Damon Parrish NRL
- Dr. Mike Hiskey
- Dr. Jeff Bottaro



John Fronabarger





Author: Michael Williams Company: Pacific Scientific Energetic Materials Co. Contact: 480.763.3063, <u>mwilliams@psemc.com</u>

Bio Summary: Mike Williams is a Senior Chemist at Pacific Scientific Energetic Materials Company (PSEMC) in Chandler, AZ and is currently the manager of Green Energetic Materials development. Prior to joining PSEMC in 2002, Mike was manager of the Nuclear Magnetic Resonance Lab at Arizona State University specializing in multinuclear solid state and 1 and 2D liquids experiments for determination of molecular structure. From 1995 to 1997 he was an Assistant Research Professor at the Cancer Research Institute at ASU and was involved with the isolation/structure elucidation and synthesis of natural products with antineoplastic properties.

Mike has a Ph.D. in Synthetic Organic Chemistry from Rensselaer Polytechnic Institute (Troy, NY) and a BS in Chemistry from St. Michaels College (Colchester, VT).